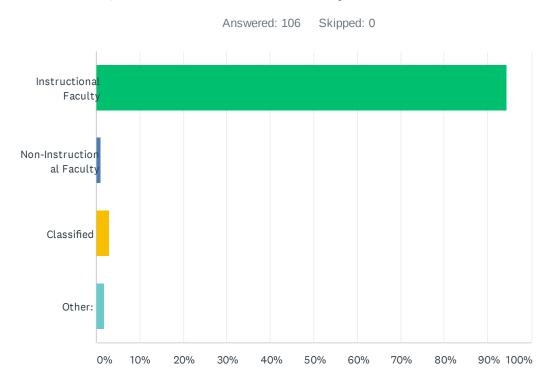
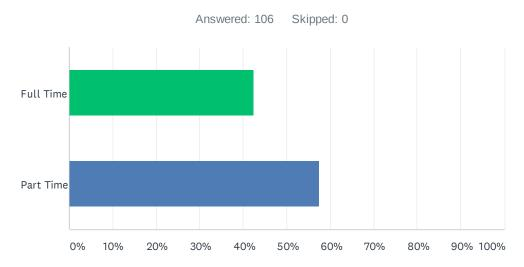
Q1 What best describes your main role?



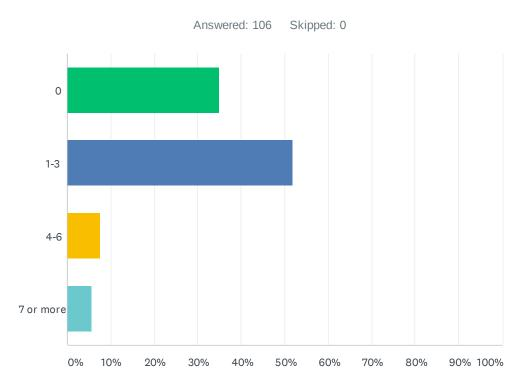
ANSWER CHOICES	RESPONSES	
Instructional Faculty	94.34%	100
Non-Instructional Faculty	0.94%	1
Classified	2.83%	3
Other:	1.89%	2
TOTAL		106

Q2 Employment status:



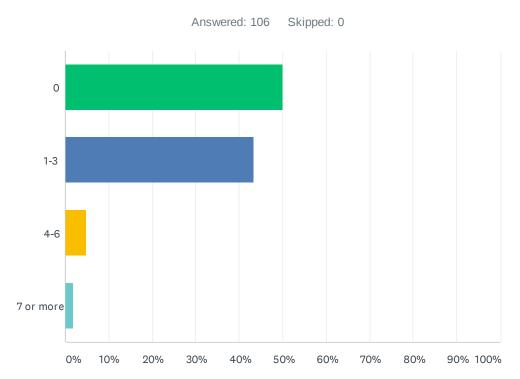
ANSWER CHOICES	RESPONSES	
Full Time	42.45%	45
Part Time	57.55%	61
TOTAL		106

Q3 Approximately, how many times in the past year have you referred a student to SSD?



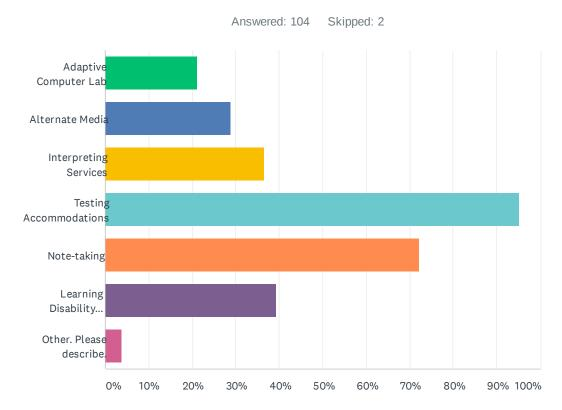
ANSWER CHOICES	RESPONSES	
0	34.91%	37
1-3	51.89%	55
4-6	7.55%	8
7 or more	5.66%	6
TOTAL		106

Q4 Approximately how many times in the past year have you consulted with SSD for technical assistance (accommodations, etc.)?



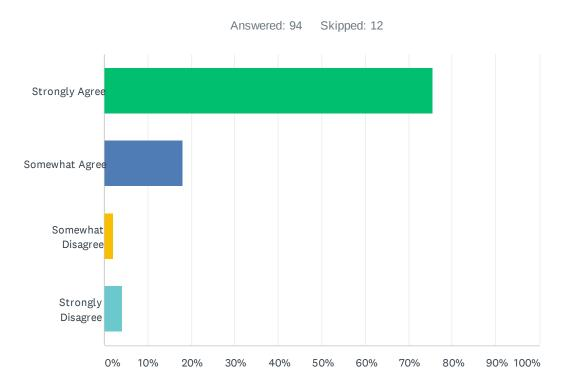
ANSWER CHOICES	RESPONSES	
0	50.00%	53
1-3	43.40%	46
4-6	4.72%	5
7 or more	1.89%	2
TOTAL		106

Q5 Which of the following types of disability accommodations and services provided by the disability services office are you familiar with (please select all that apply)?



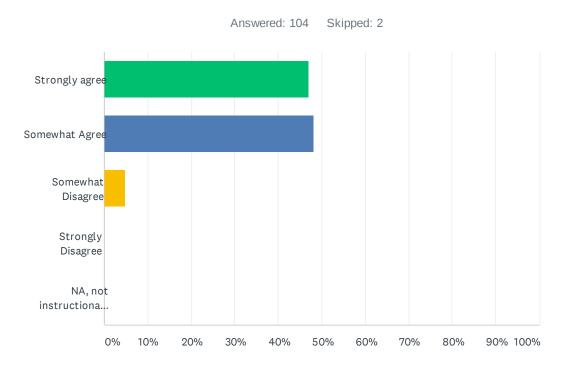
ANSWER CHOICES	RESPONSES	
Adaptive Computer Lab	21.15%	22
Alternate Media	28.85%	30
Interpreting Services	36.54%	38
Testing Accommodations	95.19%	99
Note-taking	72.12%	75
Learning Disability Testing	39.42%	41
Other. Please describe.	3.85%	4
Total Respondents: 104		

Q6 When I have contacted the disability services office regarding questions/concerns for a student, I have received a response in a timely manner.



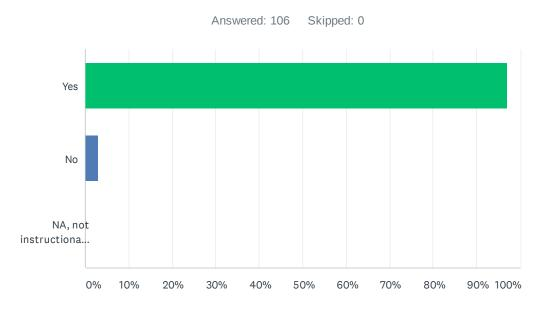
ANSWER CHOICES	RESPONSES	
Strongly Agree	75.53%	71
Somewhat Agree	18.09%	17
Somewhat Disagree	2.13%	2
Strongly Disagree	4.26%	4
TOTAL		94

Q7 I feel confident in my ability to create materials that are accessible to students with disabilities



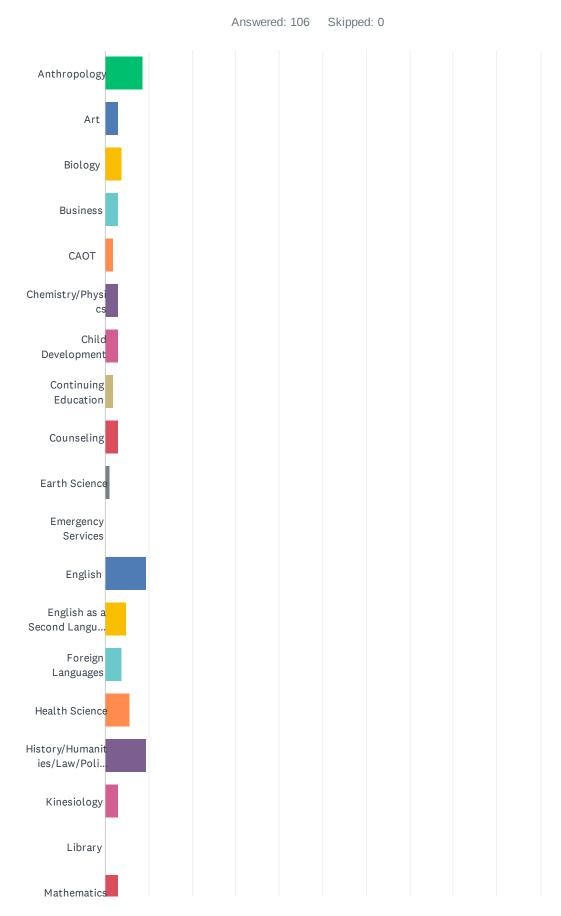
ANSWER CHOICES	RESPONSES	
Strongly agree	47.12%	49
Somewhat Agree	48.08%	50
Somewhat Disagree	4.81%	5
Strongly Disagree	0.00%	0
NA, not instructional faculty	0.00%	0
TOTAL		104

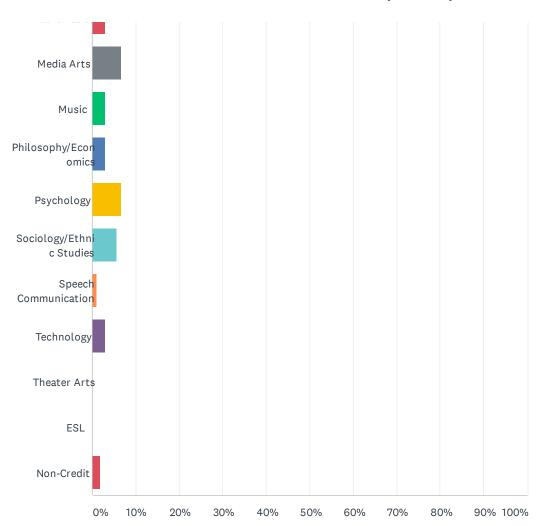
Q8 Do you have a disability statement on your syllabus that informs students to register with the disability services office if they have a disability?



ANSWER CHOICES	RESPONSES	
Yes	97.17%	03
No	2.83%	3
NA, not instructional faculty	0.00%	0
TOTAL	10	06

Q9 Which department are you in?

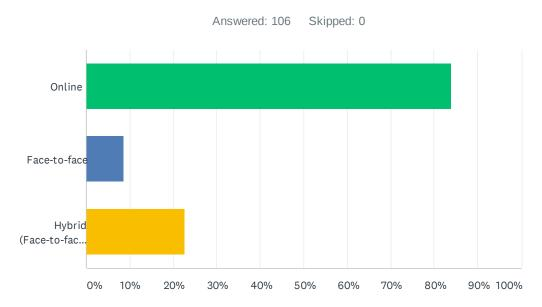




Services for Students with Disabilities (SSD) Survey - Faculty Fall 2020

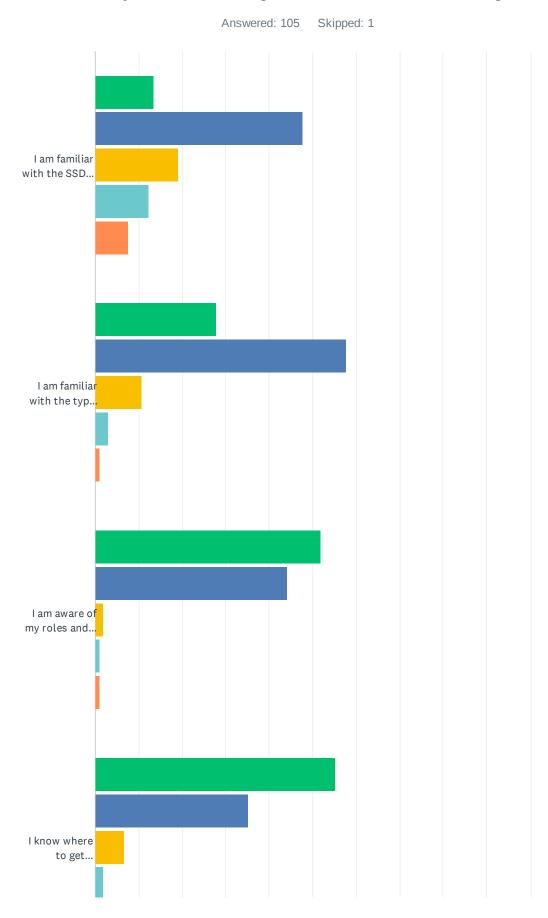
ANSWER CHOICES	RESPONSES	
Anthropology	8.49%	9
Art	2.83%	3
Biology	3.77%	4
Business	2.83%	3
CAOT	1.89%	2
Chemistry/Physics	2.83%	3
Child Development	2.83%	3
Continuing Education	1.89%	2
Counseling	2.83%	3
Earth Science	0.94%	1
Emergency Services	0.00%	0
English	9.43%	10
English as a Second Language (ESL)	4.72%	5
Foreign Languages	3.77%	4
Health Science	5.66%	6
History/Humanities/Law/Political Science	9.43%	10
Kinesiology	2.83%	3
Library	0.00%	0
Mathematics	2.83%	3
Media Arts	6.60%	7
Music	2.83%	3
Philosophy/Economics	2.83%	3
Psychology	6.60%	7
Sociology/Ethnic Studies	5.66%	6
Speech Communication	0.94%	1
Technology	2.83%	3
Theater Arts	0.00%	0
ESL	0.00%	0
Non-Credit	1.89%	2
TOTAL		106

Q10 Which of the following modes of instruction best describes the one you used in the 2020-2021 academic year?

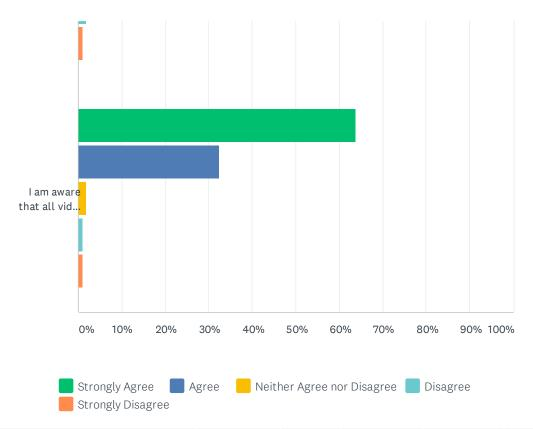


ANSWER CHOICES	RESPONSES	
Online	83.96%	89
Face-to-face	8.49%	9
Hybrid (Face-to-face and Online)	22.64%	24
Total Respondents: 106		

Q11 Please rate your level of agreement on the following statements:

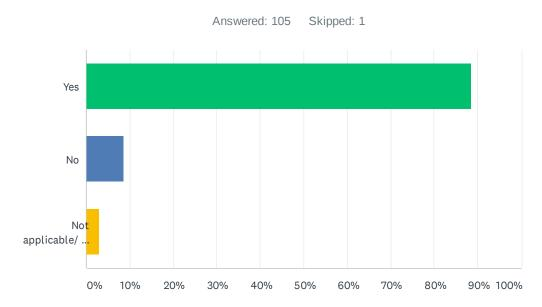


Services for Students with Disabilities (SSD) Survey - Faculty Fall 2020



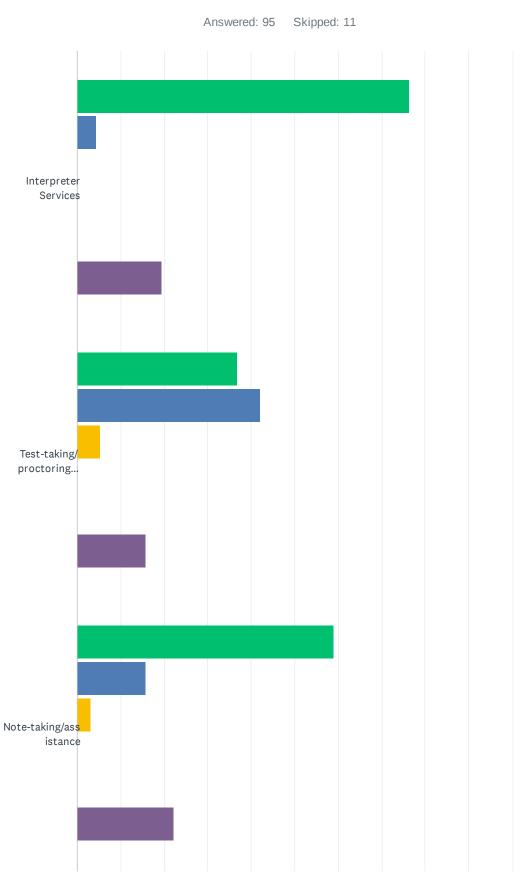
	STRONGLY AGREE	AGREE	NEITHER AGREE NOR DISAGREE	DISAGREE	STRONGLY DISAGREE	TOTAL
I am familiar with the SSD Faculty Handbook.	13.33% 14	47.62% 50	19.05% 20	12.38% 13	7.62% 8	105
I am familiar with the types of services and accommodations approved for students with disabilities.	27.88% 29	57.69% 60	10.58% 11	2.88%	0.96%	104
I am aware of my roles and responsibilities in facilitating SSD accommodations.	51.92% 54	44.23% 46	1.92% 2	0.96% 1	0.96%	104
I know where to get assistance and resources regarding SSD.	55.24% 58	35.24% 37	6.67%	1.90%	0.95% 1	105
I am aware that all videos posted online must be captioned, photos posted online must be alt-tagged, and documents posted online must be accessible.	63.81% 67	32.38% 34	1.90%	0.95%	0.95%	105

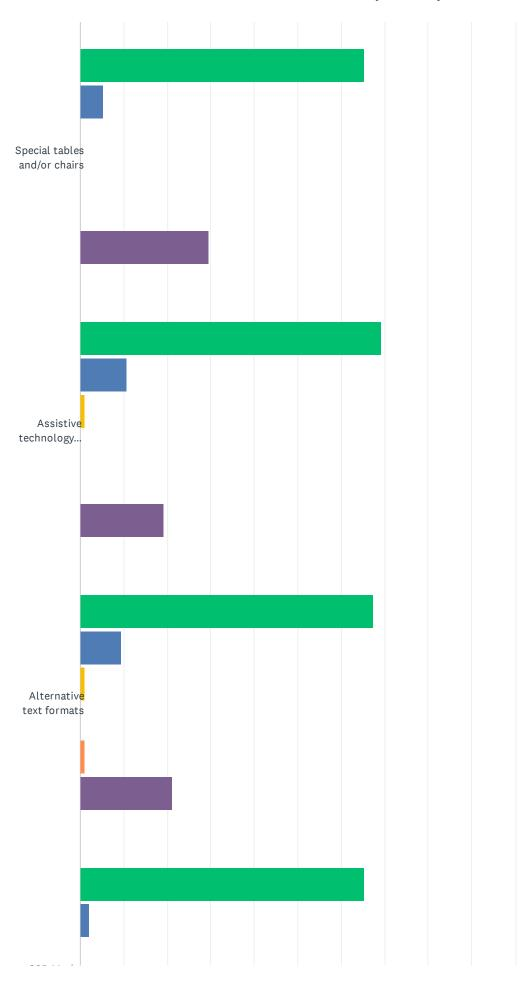
Q12 Have you ever received a Classroom and Testing Accommodations Letter from the SSD office for one of your students?



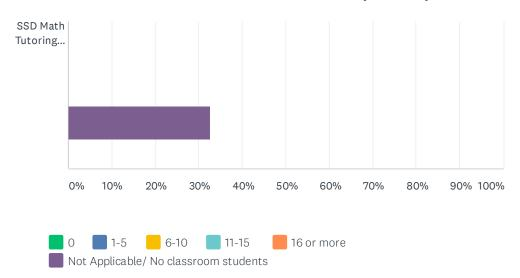
ANSWER CHOICES	RESPONSES	
Yes	88.57%	93
No	8.57%	9
Not applicable/ No classroom students	2.86%	3
TOTAL		105

Q13 In Fall 2020, how many SSD students in your classes received the following services:



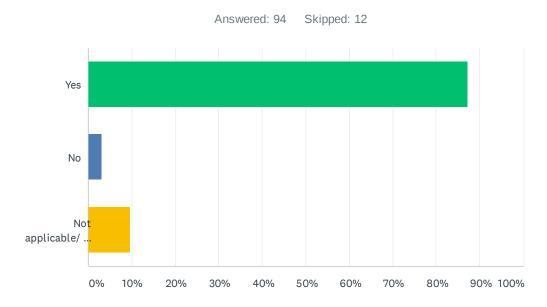


Services for Students with Disabilities (SSD) Survey - Faculty Fall 2020



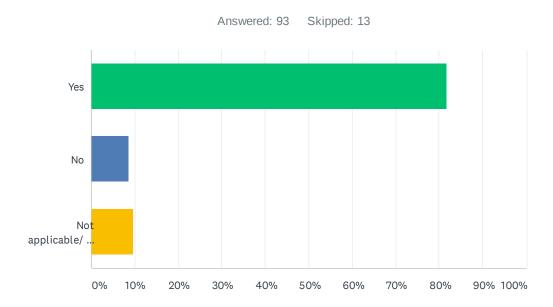
	0	1-5	6-10	11-15	16 OR MORE	NOT APPLICABLE! NO CLASSROOM STUDENTS	TOTAL
Interpreter Services	76.34% 71	4.30% 4	0.00%	0.00%	0.00%	19.35% 18	93
Test-taking/ proctoring services	36.84% 35	42.11% 40	5.26% 5	0.00%	0.00%	15.79% 15	95
Note-taking/assistance	58.95% 56	15.79% 15	3.16%	0.00%	0.00%	22.11% 21	95
Special tables and/or chairs	65.26% 62	5.26% 5	0.00%	0.00%	0.00%	29.47% 28	95
Assistive technology access	69.15% 65	10.64% 10	1.06%	0.00%	0.00%	19.15% 18	94
Alternative text formats	67.37% 64	9.47%	1.05%	0.00%	1.05%	21.05% 20	95
SSD Math Tutoring Services	65.26% 62	2.11%	0.00%	0.00%	0.00%	32.63% 31	95

Q14 Have the SSD students in your classes been able to articulate their own needs to you?



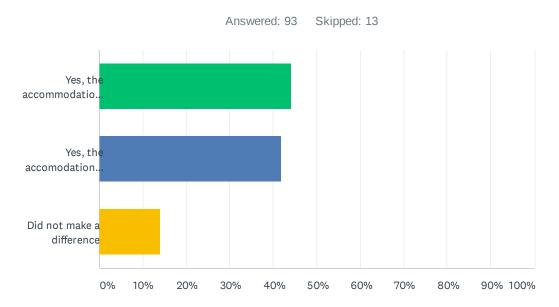
ANSWER CHOICES	RESPONSES	
Yes	87.23%	82
No	3.19%	3
Not applicable/ No classroom students	9.57%	9
TOTAL		94

Q15 Are the SSD students you serve able to advocate on their own behalf?



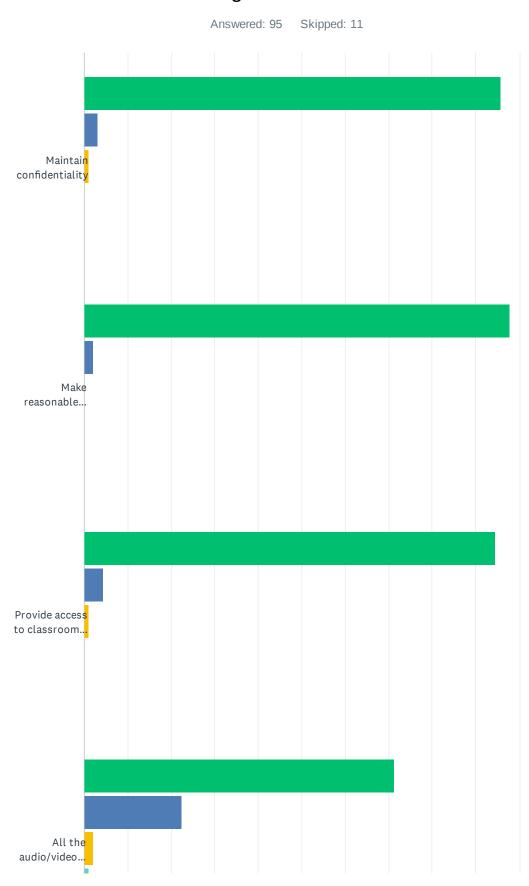
ANSWER CHOICES	RESPONSES	
Yes	81.72%	76
No	8.60%	8
Not applicable/ No classroom students	9.68%	9
TOTAL		93

Q16 Did you find the accommodations provided equal access to education for SSD students?

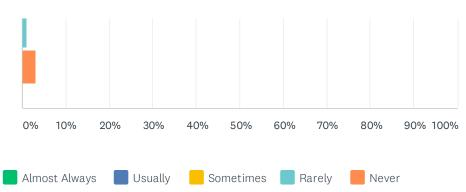


ANSWER CHOICES	RESPONSES	
Yes, the accommodations were extremely helpful	44.09%	41
Yes, the accomodations were helpful	41.94%	39
Did not make a difference	13.98%	13
TOTAL		93

Q17 Please indicate how often you meet the following expectations when serving SSD students.

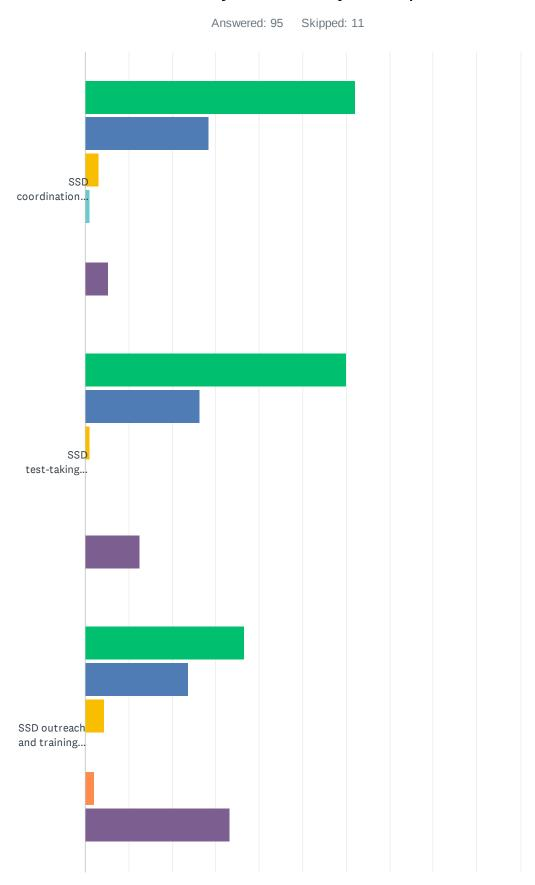


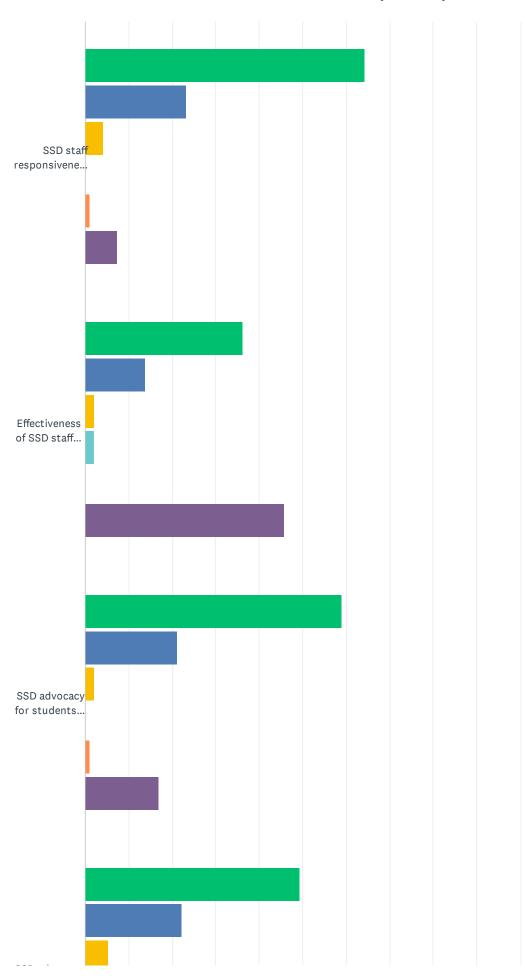
Services for Students with Disabilities (SSD) Survey - Faculty Fall 2020

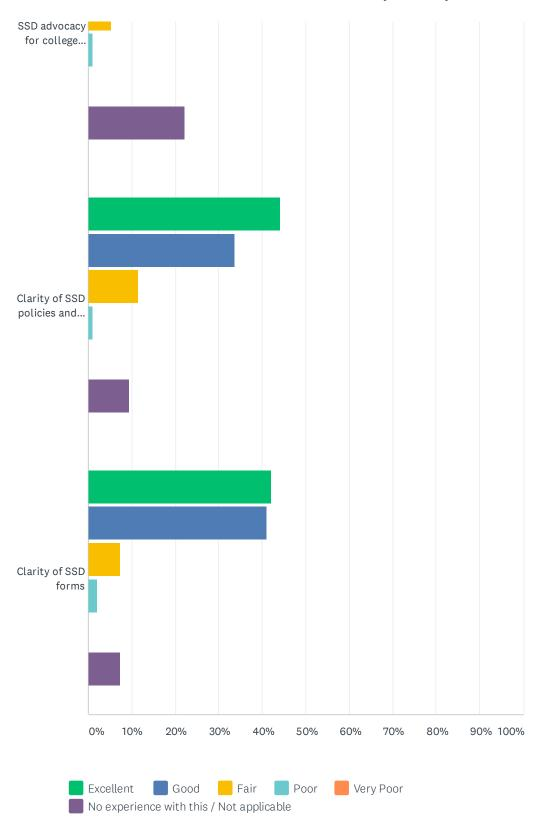


	ALMOST ALWAYS	USUALLY	SOMETIMES	RARELY	NEVER	TOTAL
Maintain confidentiality	95.79% 91	3.16%	1.05% 1	0.00%	0.00%	95
Make reasonable accommodations	97.89% 93	2.11%	0.00%	0.00%	0.00%	95
Provide access to classrooms and materials	94.57% 87	4.35% 4	1.09%	0.00%	0.00%	92
All the audio/video media I use in the classroom (dvd, vhs, YouTube, podcasts, embedded or streaming videos etc.) are captioned.	71.28% 67	22.34% 21	2.13%	1.06%	3.19%	94

Q18 Please rate the quality of the following services, SSD provides to the LAVC community, based on your experience.



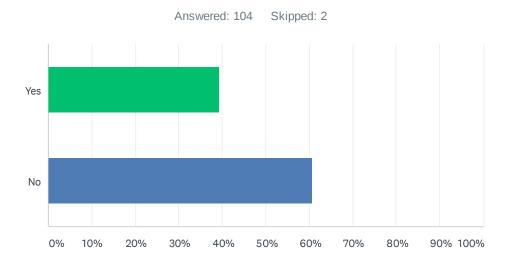




Services for Students with Disabilities (SSD) Survey - Faculty Fall 2020

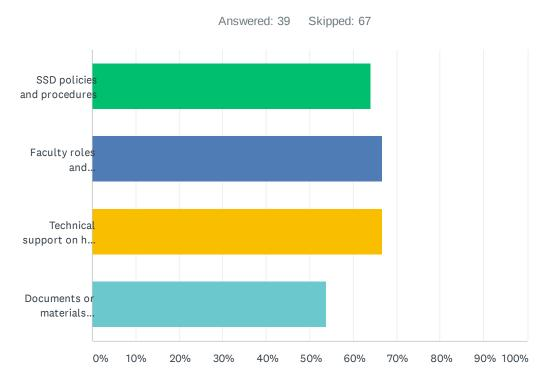
	EXCELLENT	GOOD	FAIR	POOR	VERY POOR	NO EXPERIENCE WITH THIS / NOT APPLICABLE	TOTAL	WEIGHTED AVERAGE
SSD coordination regarding accommodations for students.	62.11% 59	28.42% 27	3.16% 3	1.05% 1	0.00%	5.26% 5	95	4.36
SSD test-taking /proctoring assistance for your students.	60.00% 57	26.32% 25	1.05%	0.00%	0.00%	12.63% 12	95	4.08
SSD outreach and training on campus.	36.56% 34	23.66% 22	4.30% 4	0.00%	2.15%	33.33% 31	93	2.92
SSD staff responsiveness to faculty concerns and/or questions.	64.21% 61	23.16%	4.21%	0.00%	1.05%	7.37% 7	95	4.27
Effectiveness of SSD staff participation in college shared governance process.	36.17% 34	13.83% 13	2.13%	2.13%	0.00%	45.74% 43	94	2.47
SSD advocacy for students with disabilities.	58.95% 56	21.05% 20	2.11%	0.00%	1.05%	16.84% 16	95	3.86
SSD advocacy for college accessibility.	49.47% 47	22.11% 21	5.26% 5	1.05%	0.00%	22.11% 21	95	3.54
Clarity of SSD policies and procedures.	44.21% 42	33.68% 32	11.58% 11	1.05%	0.00%	9.47%	95	3.93
Clarity of SSD forms	42.11% 40	41.05% 39	7.37% 7	2.11%	0.00%	7.37% 7	95	4.01

Q19 Would you like to receive additional information about SSD?



ANSWER CHOICES	RESPONSES	
Yes	39.42%	41
No	60.58%	63
TOTAL		104

Q20 Please identify the areas where you need additional information? (Check All That Apply)



ANSWER CHOICES	RESPONSES	
SSD policies and procedures	64.10%	25
Faculty roles and responsibilities regarding SSD	66.67%	26
Technical support on how to make classrooms and materials accessible to SSD students	66.67%	26
Documents or materials related to SSD (forms, faculty handbook, software, hardware)	53.85%	21
Total Respondents: 39		

Q21 Please provide your contact information so that SSD may provide you with the requested support/information.

Answered: 37 Skipped: 69

ANSWER CHOICES	RESPONSES	
Name:	100.00%	37
Company:	0.00%	0
Address:	0.00%	0
Address 2:	0.00%	0
City/Town:	0.00%	0
State:	0.00%	0
ZIP:	0.00%	0
Country:	0.00%	0
Email Address:	100.00%	37
Phone Number:	81.08%	30

Q22 Please provide comments or suggestions for improving our services.

Answered: 27 Skipped: 79