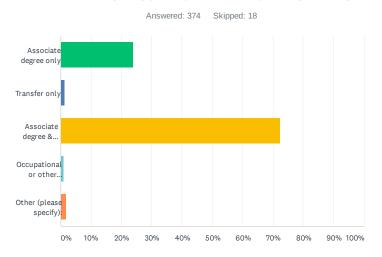


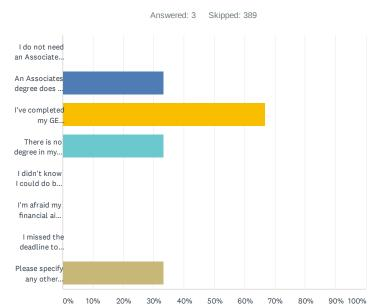
ANSWER CHOICES	RESPONSES	
I did not apply for graduation, degree, certificate or transfer.	2.04%	8
I applied for graduation, degree, certificate, transfer etc.	97.96%	384
TOTAL		392



Q2 What educational goal(s) did you recently complete? (Select one.)

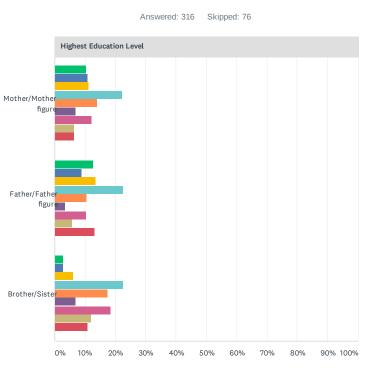
ANSWER CHOICES	RESPONSES	
Associate degree only	23.80%	89
Transfer only	1.34%	5
Associate degree & transfer	72.46%	271
Occupational or other certificate	0.80%	3
Other (please specify):	1.60%	6
TOTAL		374

Q3 You indicated that you would transfer only [Q2]. Please indicate why you did not choose to also get a degree or certificate before you transfer. (Mark all that apply.)



ANSWER CHOICES	RESPONSES	
I do not need an Associates or certificate to transfer	0.00%	0
An Associates degree does not benefit me.	33.33%	1
Ive completed my GE requirements but don't want to take additional classes	66.67%	2
There is no degree in my major	33.33%	1
I didn't know I could do both (transfer & get an Associates)	0.00%	0
I'm afraid my financial aid will be affected	0.00%	0
I missed the deadline to apply	0.00%	0
Please specify any other reason for transfer only not indicated above	33.33%	1
Total Respondents: 3		

Q4 What is the highest level of education that your family members have achieved?



Elementary school or less (grades 1-6) Middle school (grades 7-8) Some high school/secondary school but did not graduate

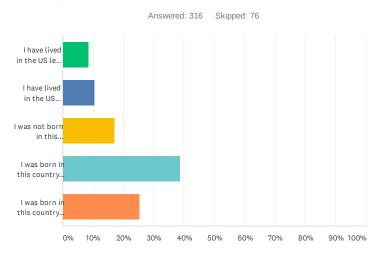
📃 completed high school/secondary school 🛛 📒 Some college but no degree

Two-year college degree Four-year college degree

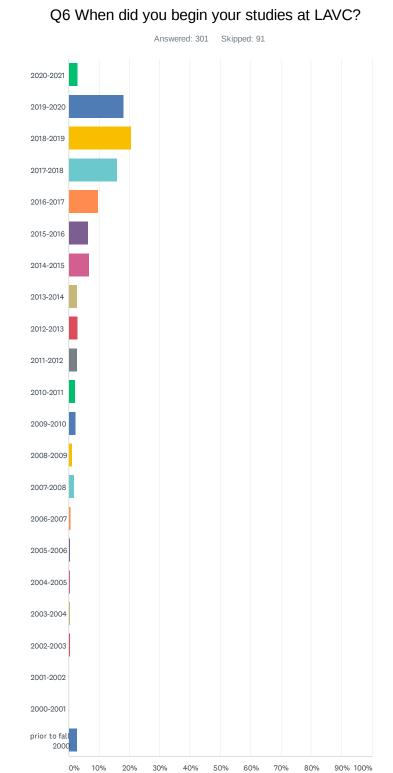
📕 Advanced degree (graduate or professional) 📕 Not applicable/Don't know

```
Highest Education Level
               ELEMENTARY
                              MIDDLE
                                         SOME HIGH
                                                                COMPLETED HIGH
                                                                                       SOME
                                                                                                   TWO-
                                                                                                               FOUR-
                                                                                                                           ADVANCED
               SCHOOL OR
LESS
                              SCHOOL
                                          SCHOOL/SECONDARY
                                                                SCHOOL/SECONDARY
                                                                                        COLLEGE
                                                                                                   YEAR
                                                                                                               YEAR
                                                                                                                           DEGREE
                                                                                                                           (GRADUATE OR
PROFESSIONAL)
                              (GRADES
                                         SCHOOL BUT DID
                                                                SCHOOL
                                                                                        BUT NO
                                                                                                   COLLEGE
                                                                                                               COLLEGE
                                          NOT GRADUATE
                                                                                       DEGREE
                                                                                                   DEGREE
               (GRADES 1-6)
                                                                                                               DEGREE
                              7-8)
Mother/Mother
                     10.16%
                                10.79%
                                                       11.11%
                                                                              22.22%
                                                                                          13.97%
                                                                                                       6.98%
                                                                                                                  12.06%
                                                                                                                                     6.35%
figure
                         32
                                    34
                                                           35
                                                                                  70
                                                                                              44
                                                                                                          22
                                                                                                                      38
                                                                                                                                        20
                                                                                                       3.28%
                                 8.85%
                                                                                                                 10.16%
                                                                                                                                     5.57%
Father/Father
                     12.46%
                                                       13.44%
                                                                              22.62%
                                                                                          10.49%
                         38
                                    27
                                                           41
                                                                                  69
                                                                                              32
                                                                                                          10
                                                                                                                                        17
figure
                                                                                                                      31
                                                                                                                  18.49%
                                                                                                                                    11.99%
Brother/Sister
                      2.74%
                                 2.74%
                                                        6.16%
                                                                              22.60%
                                                                                          17.47%
                                                                                                       6.85%
                          8
                                     8
                                                           18
                                                                                  66
                                                                                              51
                                                                                                          20
                                                                                                                      54
                                                                                                                                        35
```

Q5 Choose the response that best describes the length of time you and your family have lived in the United States.



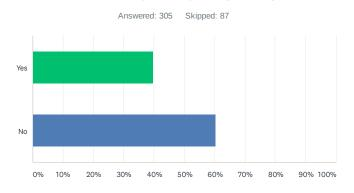
ANSWER CHOICES	RESPONSES	
I have lived in the US less than 5 years	8.54%	27
I have lived in the US between 5 and 10 years	10.44%	33
I was not born in this country, but I have lived here more than 10 years	17.09%	54
I was born in this country but, both of my parents were not	38.61%	122
I was born in this country and at least one of my parents was born here	25.32%	80
TOTAL		316



6 / 70

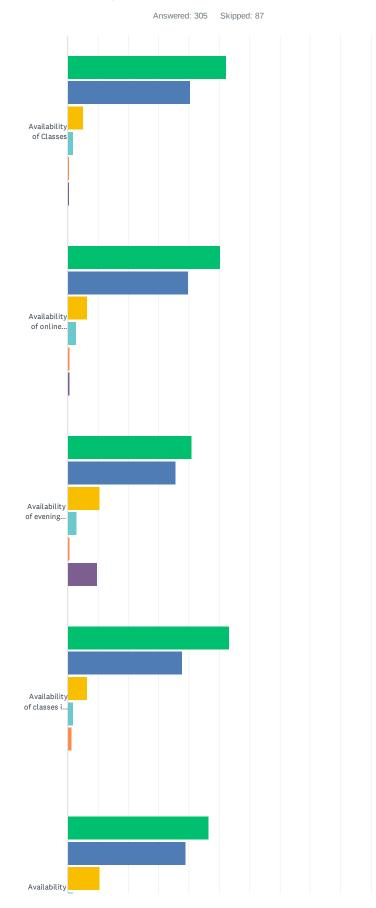
ANSWER CHOICES	RESPONSES
2020-2021	2.99% 9
2019-2020	17.94% 54
2018-2019	20.60% 62
2017-2018	15.95% 48
2016-2017	9.63% 29
2015-2016	6.31% 19
2014-2015	6.64% 20
2013-2014	2.66% 8
2012-2013	2.99% 9
2011-2012	2.66% 8
2010-2011	1.99% 6
2009-2010	2.33% 7
2008-2009	1.00% 3
2007-2008	1.66% 5
2006-2007	0.66% 2
2005-2006	0.33% 1
2004-2005	0.33% 1
2003-2004	0.33% 1
2002-2003	0.33% 1
2001-2002	0.00% 0
2000-2001	0.00% 0
prior to fall 2000	2.66% 8
TOTAL	301

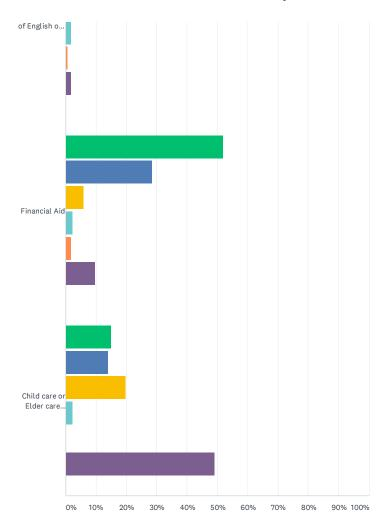
Q7 Did you have more a 5-year break in college since high school?(e.g. work, military, family obligations)



ANSWER CHOICES	RESPONSES	
Yes	39.67%	121
No	60.33%	184
TOTAL		305

Q8 How strongly do you agree/disagree that the following have contributed to your academic achievements?

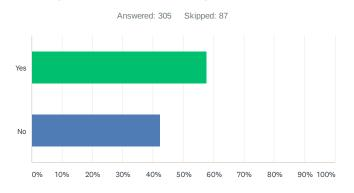




Strongly Agree Agree Neither disagree or agree Disagree Strongly Disagree Doesn't apply to me

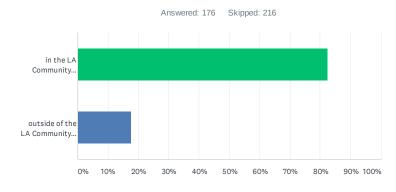
	STRONGLY AGREE	AGREE	NEITHER DISAGREE OR AGREE	DISAGREE	STRONGLY DISAGREE	DOESN'T APPLY TO ME	TOTAL
Availability of Classes	52.30% 159	40.46% 123	4.93% 15	1.64% 5	0.33% 1	0.33% 1	304
Availability of online classes	50.16% 153	39.67% 121	6.23% 19	2.62% 8	0.66%	0.66%	305
Availability of evening classes	40.79% 124	35.53% 108	10.53% 32	2.96% 9	0.66%	9.54% 29	304
Availability of classes in my major	53.14% 161	37.62% 114	6.27% 19	1.65% 5	1.32% 4	0.00%	303
Availability of English or Math classes	46.53% 141	38.94% 118	10.56% 32	1.65% 5	0.66%	1.65% 5	303
Financial Aid	51.99% 157	28.48% 86	5.96% 18	2.32% 7	1.66% 5	9.60% 29	302
Child care or Elder care resources	14.95% 45	13.95% 42	19.60% 59	2.33% 7	0.00% 0	49.17% 148	301

Q9 Did you attend another community college to complete your graduation/transfer requirements?



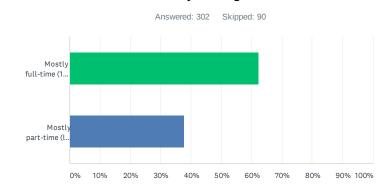
ANSWER CHOICES	RESPONSES	
Yes	57.70%	176
No	42.30%	129
TOTAL		305

Q10 You indicated that you attended another community college to complete your graduation/transfer requirements. Was that college ...?



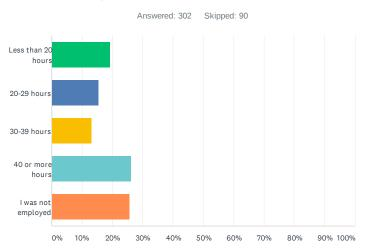
ANSWER CHOICES	RESPONSES	
in the LA Community College District (e.g. ELAC, LACC, LAHC, LAMC, LASC, LATTC, Pierce, WLAC)	82.39%	145
outside of the LA Community College District	17.61%	31
TOTAL		176

Q11 Which of the following best describes your status while attending Valley College?

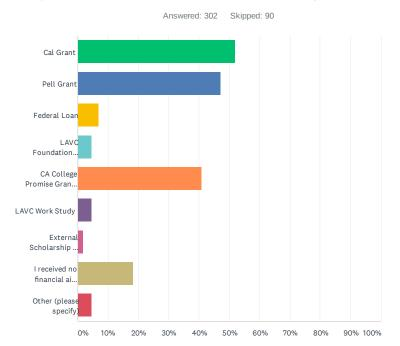


ANSWER CHOICES	RESPONSES	
Mostly full-time (12 or more units)	62.25%	188
Mostly part-time (less than 12 units)	37.75%	114
TOTAL		302

Q12 On average, how many hours per week were you employed during your attendance at LAVC?



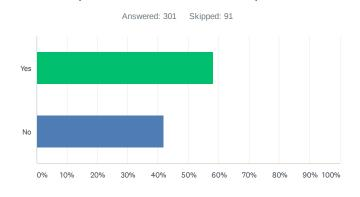
ANSWER CHOICES	RESPONSES	
Less than 20 hours	19.21%	58
20-29 hours	15.56%	47
30-39 hours	13.25%	40
40 or more hours	26.16%	79
I was not employed	25.83%	78
TOTAL		302



Q13 Did you receive financial aid while at LAVC? (Mark all that apply).

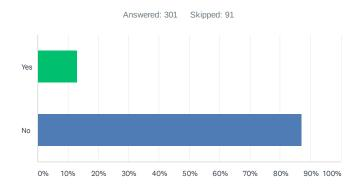
ANSWER CHOICES	RESPONSES	
Cal Grant	51.99%	157
Pell Grant	47.02%	142
Federal Loan	6.95%	21
LAVC Foundation Scholarship	4.64%	14
CA College Promise Grant (formerly BOG Fee Waiver)	40.73%	123
LAVC Work Study	4.64%	14
External Scholarship or Grant	1.66%	5
I received no financial aid while at LAVC	18.21%	55
Other (please specify)	4.64%	14
Total Respondents: 302		

Q14 Were you aware of LAVC's Transfer Articulation Agreements with various colleges and universities (ie. Assist.org, TAG, UC Pathways, private school articulations)?



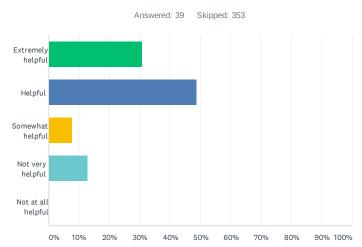
ANSWER CHOICES	RESPONSES	
Yes	58.14%	175
No	41.86%	126
TOTAL		301

Q15 Did you participate in the Transfer Alliance Program (TAP)?



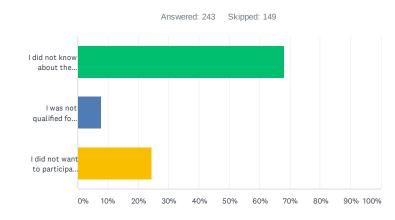
ANSWER CHOICES	RESPONSES	
Yes	12.96%	39
No	87.04%	262
TOTAL		301

Q16 You indicated that you participated in the Transfer Alliance Program (TAP). Please rate the TAP program in terms of helping you reach your educational goals.



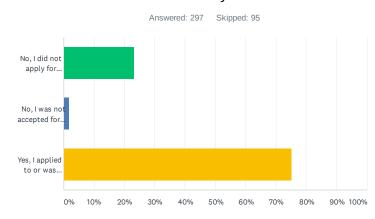
ANSWER CHOICES	RESPONSES	
Extremely helpful	30.77%	12
Helpful	48.72%	19
Somewhat helpful	7.69%	3
Not very helpful	12.82%	5
Not at all helpful	0.00%	0
TOTAL		39

Q17 Indicate why you did not participate in the TAP program. Select the best answer.



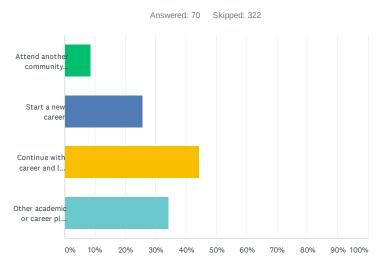
ANSWER CHOICES	RESPONSES	
I did not know about the program.	67.90%	165
I was not qualified for the program.	7.82%	19
I did not want to participate in the program.	24.28%	59
TOTAL		243

Q18 Are you planning to transfer? Please select the response that best describes you.

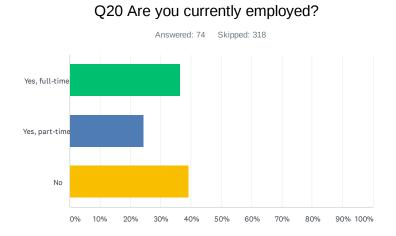


ANSWER CHOICES	RESPONSES	
No, I did not apply for transfer	23.23%	69
No, I was not accepted for transfer.	1.68%	5
Yes, I applied to or was accepted to an institution.	75.08%	223
TOTAL		297

Q19 You indicated that you were not planning to transfer. Please indicate if you plan to do any of the following after leaving LAVC (choose all that apply)

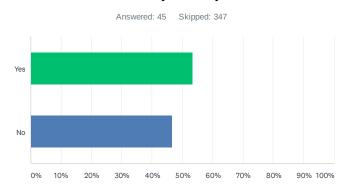


ANSWER CHOICES	RESPONSES	
Attend another community college	8.57%	6
Start a new career	25.71%	18
Continue with career and look for promotional opportunities	44.29%	31
Other academic or career plans (please specify)	34.29%	24
Total Respondents: 70		



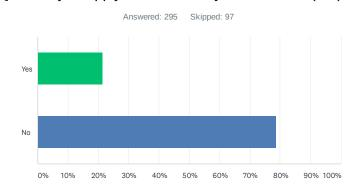
ANSWER CHOICES	RESPONSES	
Yes, full-time	36.49%	27
Yes, part-time	24.32%	18
No	39.19%	29
TOTAL		74

Q21 You indicated that you are employed. Are you employed in a field related to your major?



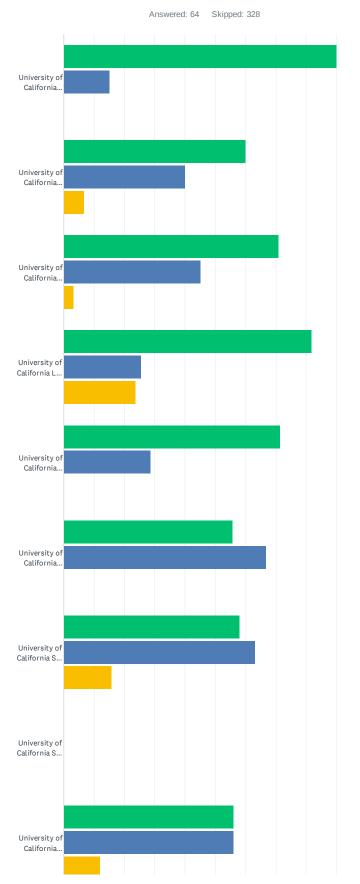
ANSWER CHOICES	RESPONSES	
Yes	53.33%	24
No	46.67%	21
TOTAL		45

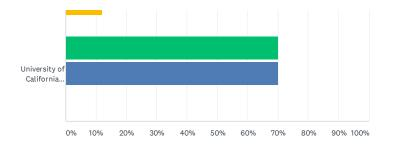
Q22 Did you apply to a University of California (UC)?



ANSWER CHOICES	RESPONSES	
Yes	21.36%	63
No	78.64%	232
TOTAL		295

Q23 You indicated that you applied to a University of California (UC). Indicate which of the following UC institutions to which you have applied, been accepted, or will attend. (Mark all that apply for each option.)

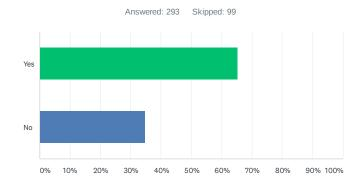




	APPLIED TO	ACCEPTED TO	WILL ATTEND NEXT YEAR	TOTAL RESPONDENTS
University of California Berkeley	90.00% 18	15.00% 3	0.00% 0	20
University of California Davis	60.00% 9	40.00% 6	6.67% 1	15
University of California Irvine	70.97% 22	45.16% 14	3.23% 1	31
University of California Los Angeles	81.82% 45	25.45% 14	23.64% 13	55
University of California Merced	71.43% 5	28.57% 2	0.00% 0	7
University of California Riverside	55.56% 10	66.67% 12	0.00%	18
University of California San Diego	57.89% 11	63.16% 12	15.79% 3	19
University of California San Francisco	0.00%	0.00%	0.00%	0
University of California Santa Barbara	56.00% 14	56.00% 14	12.00% 3	25
University of California Santa Cruz	70.00%	70.00% 7	0.00%	10

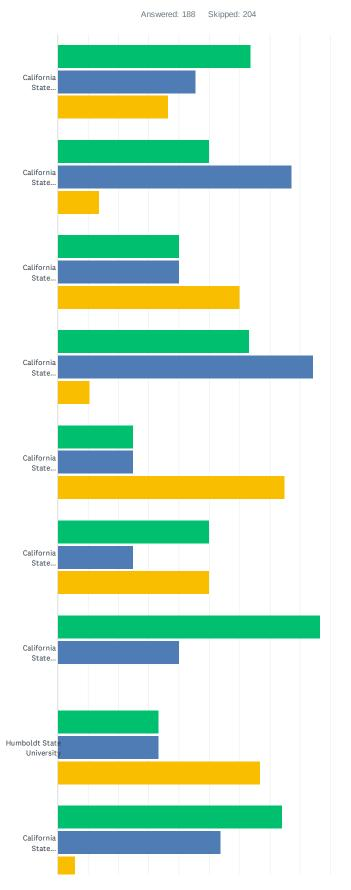
Applied to 🛛 📕 Accepted to 🚽 Will attend next year

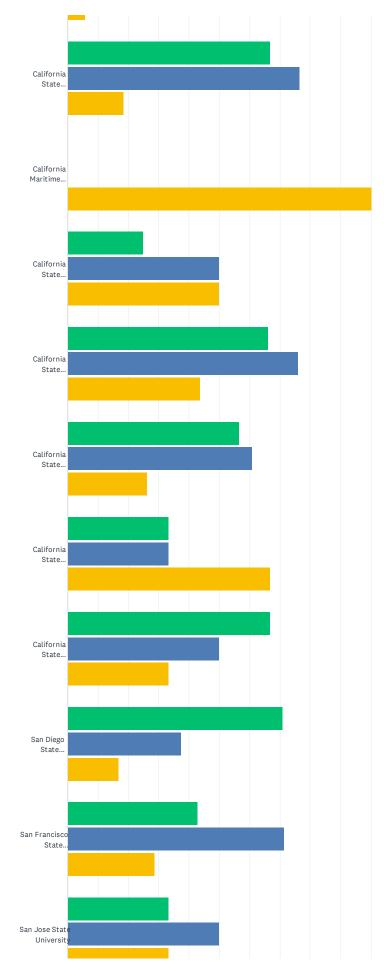
Q24 Did you apply to a California State University (CSU)?

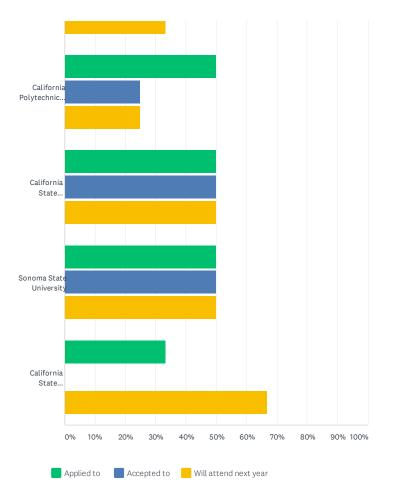


ANSWER CHOICES	RESPONSES	
Yes	65.19%	191
No	34.81%	102
TOTAL		293

Q25 You indicated that you applied to a California State University (CSU). Indicate which of the following CSU institutions to which you have applied, been accepted, or will attend. (Mark all that apply for each option.)

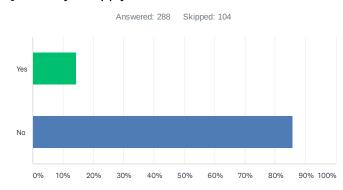






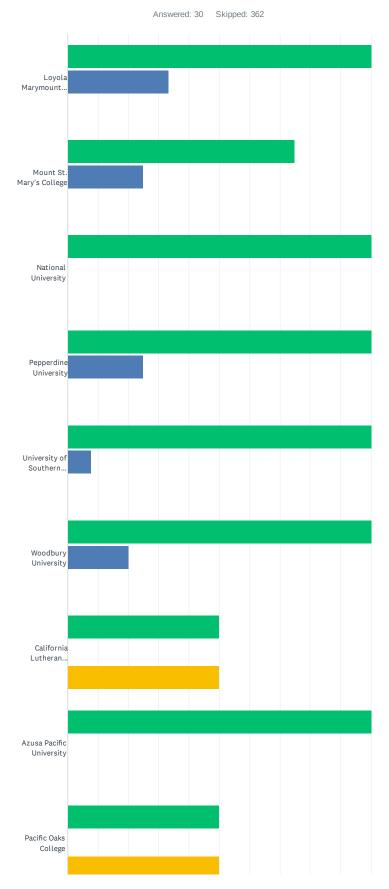
	APPLIED TO	ACCEPTED TO	WILL ATTEND NEXT YEAR	TOTAL RESPONDENTS
California State University Bakersfield (CSUB)	63.64% 7	45.45% 5	36.36% 4	11
California State University Channel Islands	50.00% 11	77.27% 17	13.64% 3	22
California State University Chico	40.00% 2	40.00% 2	60.00% 3	5
California State University Dominguez Hills	63.16% 12	84.21% 16	10.53% 2	19
California State University East Bay	25.00% 1	25.00% 1	75.00% 3	4
California State University Fresno	50.00% 2	25.00% 1	50.00% 2	4
California State University Fullerton	86.67% 13	40.00% 6	0.00% 0	15
Humboldt State University	33.33% 1	33.33% 1	66.67% 2	3
California State University Long Beach (CSULB)	74.07% 40	53.70% 29	5.56% 3	54
California State University Los Angeles (CSULA)	66.67% 40	76.67% 46	18.33% 11	60
California Maritime Academy	0.00% 0	0.00%	100.00% 2	2
California State University Monterey Bay	25.00% 1	50.00% 2	50.00% 2	4
California State University Northridge (CSUN)	66.05% 107	75.93% 123	43.83% 71	162
California State Polytechnic University, Pomona	56.52% 13	60.87% 14	26.09% 6	23
California State University Sacramento	33.33% 1	33.33% 1	66.67% 2	3
California State University San Bernardino	66.67% 4	50.00% 3	33.33% 2	6
San Diego State University	70.83% 17	37.50% 9	16.67% 4	24
San Francisco State University	42.86% 3	71.43% 5	28.57% 2	7
San Jose State University	33.33% 2	50.00% 3	33.33% 2	6
California Polytechnic State University, San Luis Obispo	50.00% 4	25.00% 2	25.00% 2	8
California State University San Marcos	50.00% 2	50.00% 2	50.00% 2	4
Sonoma State University	50.00% 2	50.00% 2	50.00% 2	4
California State University Stanislaus	33.33% 1	0.00%	66.67% 2	3

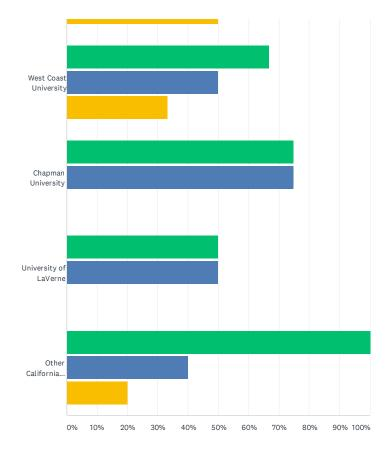
Q26 Did you apply to other California institutions?



ANSWER CHOICES	RESPONSES	
Yes	14.24%	41
No	85.76%	247
TOTAL		288

Q27 You indicated that you applied to other California institutions. Indicate which of the following California institutions you have applied to, been accepted to, and your admission status (Mark all that apply.)

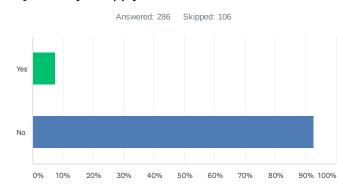




Applied to	Accepted to		Will attend next year
------------	-------------	--	-----------------------

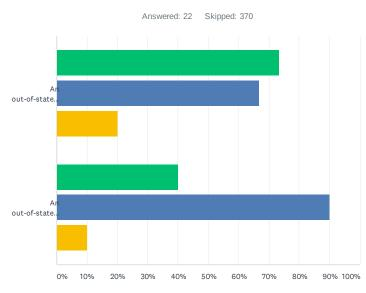
	APPLIED TO	ACCEPTED TO	WILL ATTEND NEXT YEAR	TOTAL RESPONDENTS
Loyola Marymount University	100.00% 3	33.33% 1	0.00% 0	3
Mount St. Mary's College	75.00% 3	25.00% 1	0.00% 0	4
National University	100.00% 1	0.00%	0.00% 0	1
Pepperdine University	100.00%	25.00% 1	0.00% 0	4
University of Southern California (USC)	100.00%	7.69% 1	0.00%	13
Woodbury University	100.00%	20.00% 1	0.00% 0	5
California Lutheran University	50.00% 1	0.00%	50.00% 1	2
Azusa Pacific University	100.00%	0.00%	0.00%	3
Pacific Oaks College	50.00% 1	0.00%	50.00% 1	2
West Coast University	66.67% 4	50.00% 3	33.33% 2	6
Chapman University	75.00%	75.00% 3	0.00%	4
University of LaVerne	50.00% 1	50.00% 1	0.00%	2
Other California private or independent college (specify below)	100.00%	40.00% 2	20.00%	5

Q28 Did you apply to out-of-state institutions?



ANSWER CHOICES	RESPONSES	
Yes	7.34%	21
No	92.66%	265
TOTAL		286

Q29 You indicated that you applied to out-of-state institutions. Indicate whether you have applied to, been accepted to, or will attend an out-of-state institution.



Applied to	Accepted to 🧧 Will attend next year			
	APPLIED	ACCEPTED	WILL ATTEND NEXT	TOTAL
	TO	TO	YEAR	RESPONDENTS
An out-of-state public college or	73.33%	66.67%	20.00%	15
university	11	10	3	
An out-of-state private college or university	40.00% 4	90.00% 9	10.00% 1	10

Q30 Please specify the out-of-state college(s) or university(ies) you have applied to:

Answered: 18 Skipped: 374

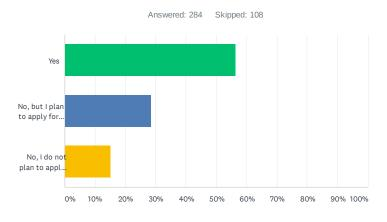
Q31 Please specify the out-of-state college(s) or university(ies) you have been admitted to:

Answered: 14 Skipped: 378

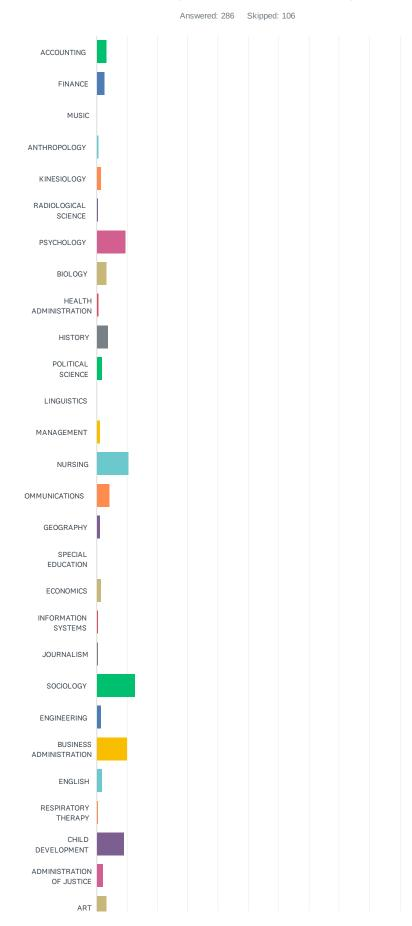
Q32 Please specify the out-of-state college or university you will attend. Please indicate none if you will not transfer to this type of institution.

Answered: 14 Skipped: 378

Q33 Have you applied for financial aid at the transfer institution?



ANSWER CHOICES	RESPONSES	
Yes	56.34%	160
No, but I plan to apply for financial aid	28.52%	81
No, I do not plan to apply for financial aid	15.14%	43
TOTAL		284



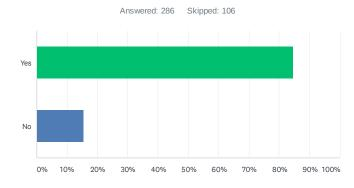
Q34 What is your intended transfer major?



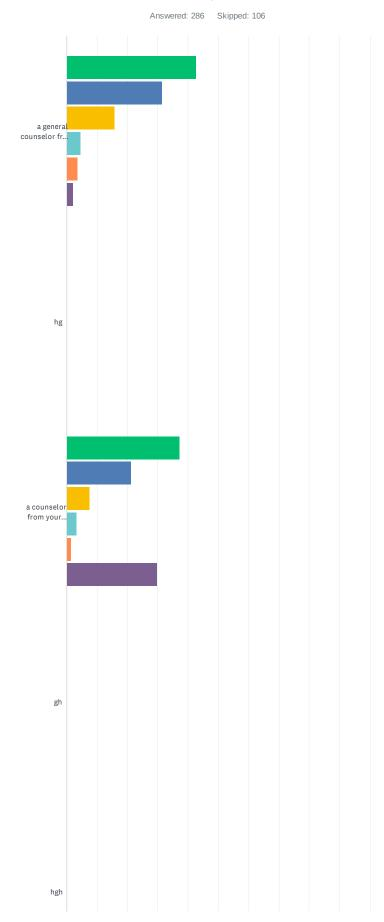
ANSWER CHOICES	RESPONSES	
ACCOUNTING	3.15%	9
FINANCE	2.45%	7
MUSIC	0.00%	0
ANTHROPOLOGY	0.70%	2
KINESIOLOGY	1.40%	4
RADIOLOGICAL SCIENCE	0.35%	1
PSYCHOLOGY	9.44%	27
BIOLOGY	3.15%	9
HEALTH ADMINISTRATION	0.70%	2
HISTORY	3.85%	11
POLITICAL SCIENCE	1.75%	5
LINGUISTICS	0.00%	0
MANAGEMENT	1.05%	3
NURSING	10.49%	30
COMMUNICATIONS	4.20%	12
GEOGRAPHY	1.05%	3
SPECIAL EDUCATION	0.00%	0
ECONOMICS	1.40%	4
INFORMATION SYSTEMS	0.35%	1
JOURNALISM	0.35%	1
SOCIOLOGY	12.59%	36
ENGINEERING	1.40%	4
BUSINESS ADMINISTRATION	10.14%	29
ENGLISH	1.75%	5
RESPIRATORY THERAPY	0.35%	1
CHILD DEVELOPMENT	9.09%	26
ADMINISTRATION OF JUSTICE	2.10%	6
ART	3.15%	9
CINEMA ARTS	2.10%	6
MARKETING	0.35%	1
CRIMINAL JUSTICE	1.40%	4
COMPUTER SCIENCE	1.75%	5
INTERNATIONAL BUSINESS	0.00%	0
ITALIAN	0.00%	0
JEWISH STUDIES	0.00%	0
JOURNALISM	0.00%	0
LAW	0.00%	0
MANAGEMENT	0.00%	0
MARKETING	0.00%	0
MATHEMATICS	0.00%	0
MEDIA ARTS	0.00%	0
MICROBIOLOGY	0.00%	0
MUSIC	0.00%	0
OCEANOGRAPHY	0.00%	0
	0.000/	0
PHILOSOPHY	0.00%	
PHILOSOPHY PHOTOGRAPHY	0.00%	0

PHYSICS	0.00%	0
POLITICAL SCIENCE	0.00%	0
PSYCHOLOGY	0.00%	0
REAL ESTATE	0.00%	0
REGISTERED NURSE	0.00%	0
RESPIRATORY THERAPY	0.00%	0
SOCIOLOGY	0.00%	0
THEATER ARTS	0.00%	0
SPANISH	0.00%	0
UNDECIDED	8.04%	23
TOTAL		286

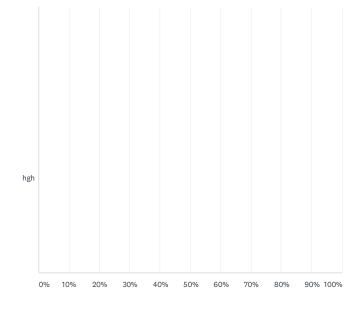
Q35 Is your intended major the same as your LAVC major?



ANSWER CHOICES	RESPONSES	
Yes	84.62%	242
No	15.38%	44
TOTAL		286

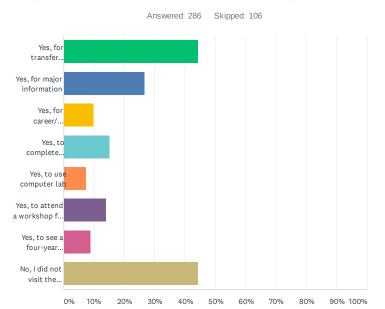


Q36 How helpful was ...



Extremely helpful Helpful Not very helpful Not very helpful Not at all helpful Didn't see one

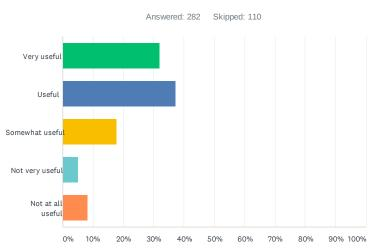
	EXTREMELY HELPFUL	HELPFUL	Somewhat Helpful	NOT VERY HELPFUL	NOT AT ALL HELPFUL	DIDN'T SEE ONE	TOTAL
a general counselor from the Counseling office been in providing you with information you are seeking?	42.66% 122	31.47% 90	15.73% 45	4.55% 13	3.50% 10	2.10% 6	286
hg	0.00%	0.00% 0	0.00% 0	0.00% 0	0.00% 0	0.00% 0	0
a counselor from your program (e.g.EOPS) been in providing you with information you are seeking?	37.14% 104	21.07% 59	7.50% 21	3.21% 9	1.43% 4	29.64% 83	280
gh	0.00%	0.00% 0	0.00%	0.00% 0	0.00% 0	0.00% 0	0
hgh	0.00%	0.00% 0	0.00% 0	0.00% 0	0.00% 0	0.00%	0
hgh	0.00%	0.00% 0	0.00% 0	0.00% 0	0.00% 0	0.00% 0	0



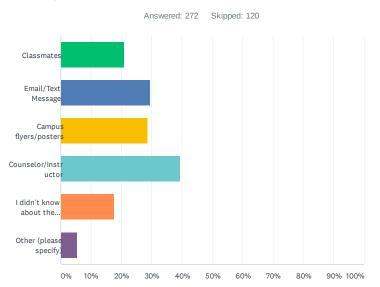
Q37 Did you visit the Career/Transfer Center? (Mark all that apply.)

ANSWER CHOICES	RESPONSES	
Yes, for transfer information	44.41%	127
Yes, for major information	26.57%	76
Yes, for career/ occupational information	9.79%	28
Yes, to complete transfer applications	15.03%	43
Yes, to use computer lab	7.34%	21
Yes, to attend a workshop for career or transfer information	13.99%	40
Yes, to see a four-year college representative	8.74%	25
No, I did not visit the Career/Transfer Center (skip forward)	44.41%	127
Total Respondents: 286		

Q38 Please rate the usefulness of the information provided by the Career/ Transfer Center.



ANSWER CHOICES	RESPONSES	
Very useful	31.91%	90
Useful	37.23%	105
Somewhat useful	17.73%	50
Not very useful	4.96%	14
Not at all useful	8.16%	23
TOTAL		282



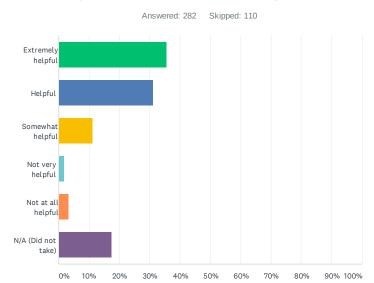
Q39 How did you learn about the Career/Transfer Center's resources?

ANSWER CHOICES	RESPONSES	
Classmates	20.96%	57
Email/Text Message	29.41%	80
Campus flyers/posters	28.68%	78
Counselor/Instructor	39.34%	107
I didn't know about the Career/Transfer center.	17.65%	48
Other (please specify)	5.51%	15
Total Respondents: 272		

Q40 Comments or suggestions for the Career Transfer Services:

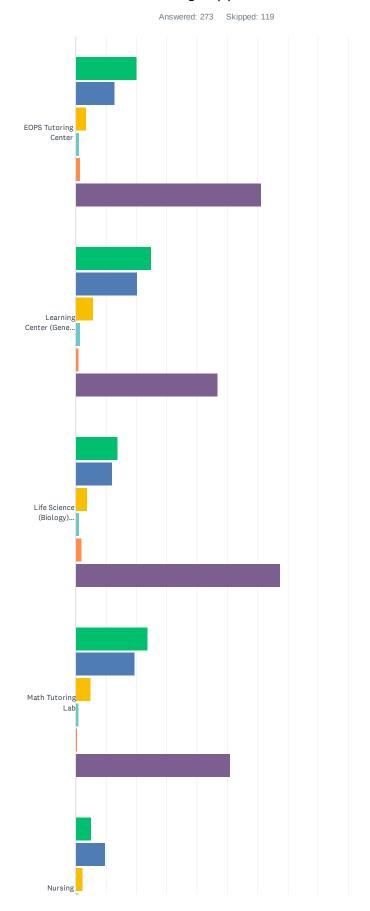
Answered: 56 Skipped: 336

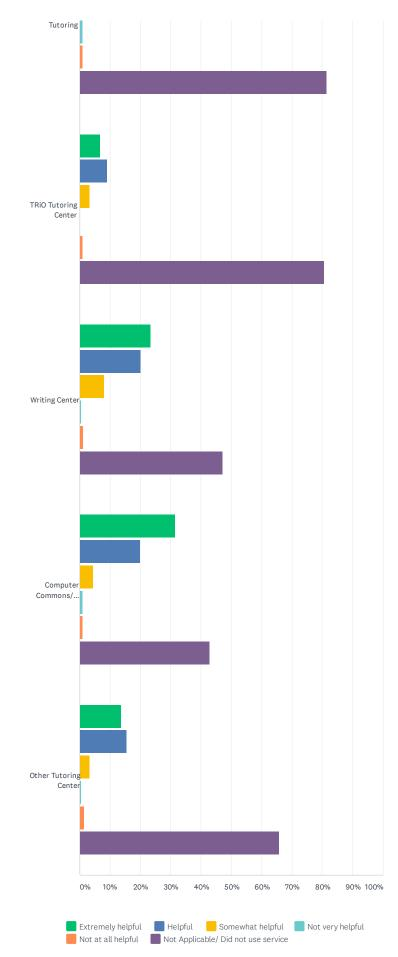
Q41 Please rate the Counseling course(s) in terms of helping you reach your career/transfer or other goals.



ANSWER CHOICES	RESPONSES	
Extremely helpful	35.46%	100
Helpful	31.21%	88
Somewhat helpful	10.99%	31
Not very helpful	1.77%	5
Not at all helpful	3.19%	9
N/A (Did not take)	17.38%	49
TOTAL		282

Q42 How helpful were these services in accomplishing your academic goal(s).



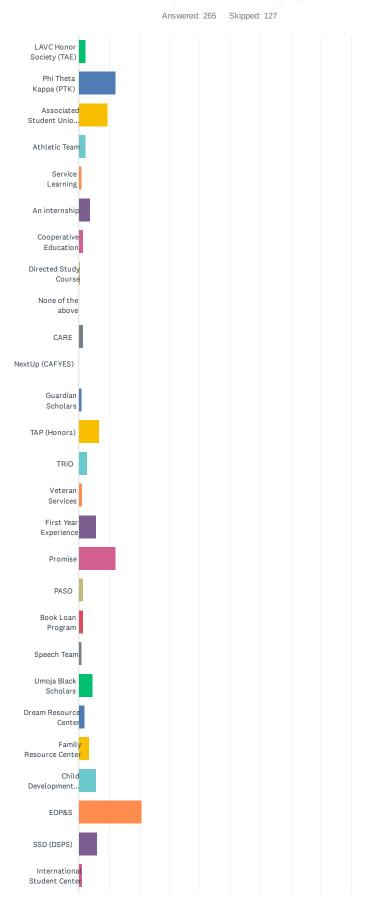


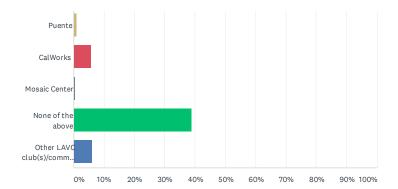
	EXTREMELY HELPFUL	HELPFUL	SOMEWHAT HELPFUL	NOT VERY HELPFUL	NOT AT ALL HELPFUL	NOT APPLICABLE/ DID NOT USE SERVICE	TOTAL
EOPS Tutoring Center	20.00% 53	12.83% 34	3.40% 9	1.13% 3	1.51% 4	61.13% 162	265
Learning Center (General Tutoring)	24.91% 66	20.38% 54	5.66% 15	1.51% 4	0.75% 2	46.79% 124	265
Life Science (Biology) Tutoring Lab	13.79% 36	11.88% 31	3.83% 10	1.15% 3	1.92% 5	67.43% 176	261
Math Tutoring Lab	23.68% 63	19.55% 52	4.89% 13	0.75% 2	0.38% 1	50.75% 135	266
Nursing Tutoring	5.02% 13	9.65% 25	2.32% 6	0.77% 2	0.77% 2	81.47% 211	259
TRiO Tutoring Center	6.64% 17	8.98% 23	3.13% 8	0.00%	0.78% 2	80.47% 206	256
Writing Center	23.40% 62	20.00% 53	7.92% 21	0.38% 1	1.13% 3	47.17% 125	265
Computer Commons/ Library Computers	31.34% 84	19.78% 53	4.48% 12	0.75% 2	0.75% 2	42.91% 115	268
Other Tutoring Center	13.62% 35	15.56% 40	3.11%	0.39% 1	1.56% 4	65.76% 169	257

Q43 How has your participation in any of the activities above helped you succeed at LAVC?

Answered: 61 Skipped: 331

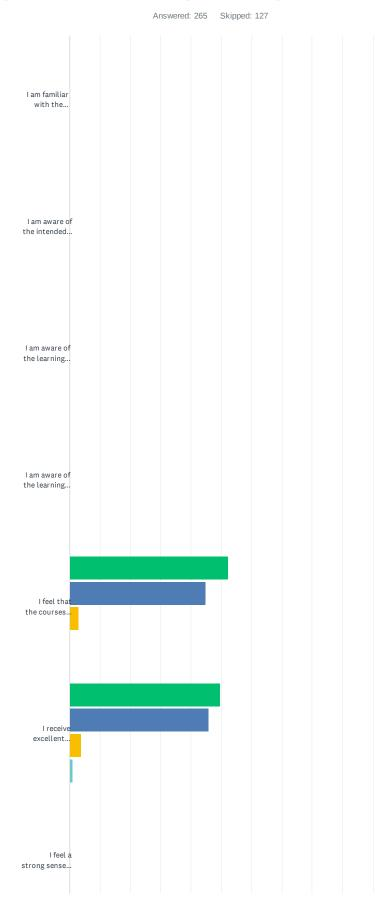
Q44 Have you been a member or participated in the following while at LAVC? (Mark all that apply.)

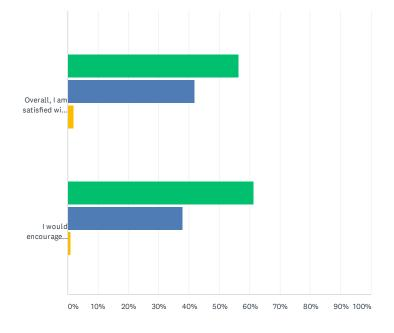




ANSWER CHOICES	RESPONSES	
LAVC Honor Society (TAE)	2.26%	6
Phi Theta Kappa (PTK)	12.08%	32
Associated Student Union (ASU)	9.43%	25
Athletic Team	2.26%	6
Service Learning	0.75%	2
An internship	3.77%	10
Cooperative Education	1.51%	4
Directed Study Course	0.38%	1
None of the above	0.00%	0
CARE	1.51%	4
NextUp (CAFYES)	0.00%	0
Guardian Scholars	0.75%	2
TAP (Honors)	6.79%	18
TRiO	2.64%	7
Veteran Services	1.13%	3
First Year Experience	5.66%	15
Promise	12.08%	32
PASO	1.51%	4
Book Loan Program	1.51%	4
Speech Team	0.75%	2
Umoja Black Scholars	4.53%	12
Dream Resource Center	1.89%	5
Family Resource Center	3.40%	9
Child Development Center	5.66%	15
EOP&S	20.75%	55
SSD (DSPS)	6.04%	16
International Student Center	1.13%	3
Puente	0.75%	2
CalWorks	5.66%	15
Mosaic Center	0.38%	1
None of the above	38.87%	103
Other LAVC club(s)/committee(s) etc. (please specify):	6.04%	16
Total Respondents: 265		

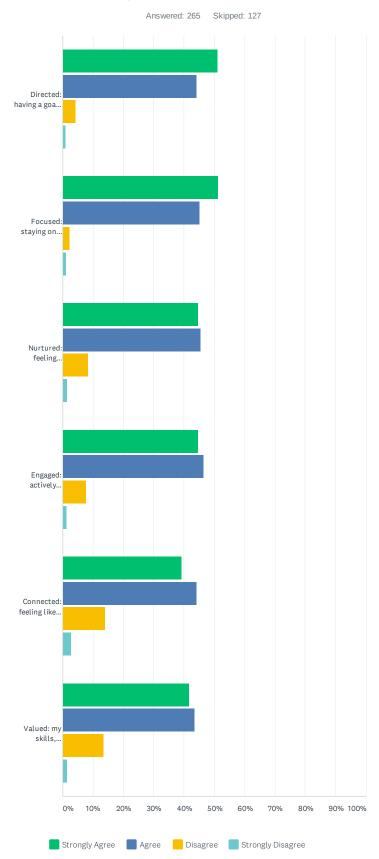
Q45 Based on your overall experience at LAVC, to what extent do you agree with each statement? (Mark one response for each item.)





📕 Strongly Agree 📕 Agree 🧧 Dis	agree 📃 Stror	ngly Disagre	e		
	STRONGLY AGREE	AGREE	DISAGREE	STRONGLY DISAGREE	TOTAL
I am familiar with the mission statement of this college	0.00%	0.00% 0	0.00% 0	0.00% 0	0
I am aware of the intended learning outcomes of this college	0.00%	0.00% 0	0.00% 0	0.00% 0	0
I am aware of the learning outcomes for my program	0.00% 0	0.00% 0	0.00% 0	0.00% 0	0
I am aware of the learning outcomes for my courses	0.00%	0.00% 0	0.00% 0	0.00% 0	0
I feel that the courses required in my program prepare me for further coursework, employment, or transfer	52.27% 138	44.70% 118	3.03% 8	0.00% 0	264
I receive excellent instruction in most of my courses	49.62% 130	45.80% 120	3.82% 10	0.76% 2	262
I feel a strong sense of belonging to this college	0.00% 0	0.00% 0	0.00% 0	0.00% 0	0
Overall, I am satisfied with my experience at this college	56.32% 147	41.76% 109	1.92% 5	0.00% 0	261
I would encourage others to attend this college	61.30% 160	37.93% 99	0.77% 2	0.00%	261

Q46 Based on your overall experiences at LAVC, please respond to the following statements:At LAVC, I felt...



	STRONGLY AGREE	AGREE	DISAGREE	STRONGLY DISAGREE	TOTAL
Directed: having a goal and know how to achieve it	50.95% 134	44.11% 116	4.18% 11	0.76% 2	263
Focused: staying on track and focused on my goal — keeping my eyes on the prize	51.33% 135	45.25% 119	2.28% 6	1.14% 3	263
Nurtured: feeling somebody wants and helps me to succeed	44.62% 116	45.38% 118	8.46% 22	1.54% 4	260
Engaged: actively participating in class and extracurricular activities	44.62% 116	46.54% 121	7.69% 20	1.15% 3	260
Connected: feeling like part of the college community	39.15% 101	44.19% 114	13.95% 36	2.71% 7	258
Valued: my skills, talents, abilities and experiences are recognized; I had opportunities to contribute on campus and felt my contributions were appreciated	41.60% 109	43.51% 114	13.36% 35	1.53% 4	262

Q47 What was your best experience at LA Valley College?

Answered: 125 Skipped: 267

Q48 What advice would you give other students to make it easier for them?

Answered: 125 Skipped: 267

Q49 How did LA Valley College change your life?

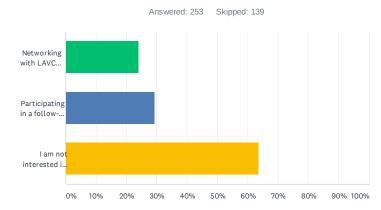
Answered: 119 Skipped: 273

Q50 What would you change or improve at LA Valley College?

Answered: 110 Skipped: 282

Q51 Other comments:

Answered: 39 Skipped: 353



Q52 Are you interested in (check all that apply):

ANSWER CHOICES	RESPONSES	
Networking with LAVC alumni?	24.11%	61
Participating in a follow-up survey to see how you're doing a year from now?	29.25%	74
I am not interested in either of the above.	63.64%	161
Total Respondents: 253		

Q53 You indicated that you would like to network with LAVC alumni/participate in a follow-up survey. Please provide your information so we can contact you.

Answered: 97 Skipped: 295

ANSWER CHOICES	RESPONSES	
Name:	100.00%	97
Company:	0.00%	0
Address:	84.54%	82
Address 2:	24.74%	24
City/Town:	84.54%	82
State:	87.63%	85
ZIP/Postal Code:	84.54%	82
Country:	0.00%	0
Email Address:	100.00%	97
Phone Number:	83.51%	81