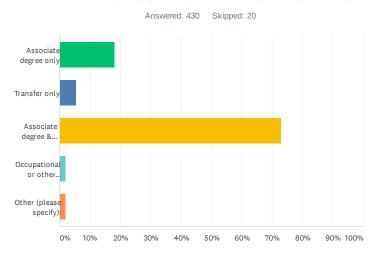


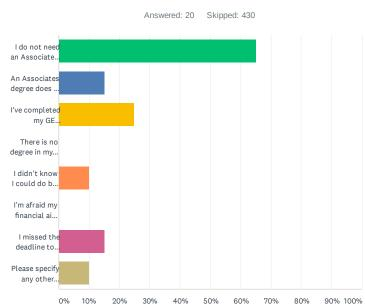
ANSWER CHOICES	RESPONSES	
I did not apply for graduation, degree, certificate or transfer. (END SURVEY)	2.67%	12
I applied for graduation, degree, certificate, transfer etc. (CONTINUE SURVEY)	97.33%	438
TOTAL		450



Q2 What educational goal(s) did you recently complete? (Select one.)

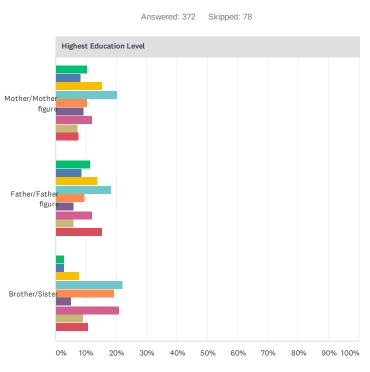
ANSWER CHOICES	RESPONSES	
Associate degree only	17.91%	77
Transfer only	5.35%	23
Associate degree & transfer	73.02%	314
Occupational or other certificate	1.86%	8
Other (please specify):	1.86%	8
TOTAL		430

Q3 You indicated that you would [Q2]. Please indicate why you did not choose to also get a degree or certificate before you transfer. (Mark all that apply.)



ANSWER CHOICES	RESPONSES	
I do not need an Associates or certificate to transfer	65.00%	13
An Associates degree does not benefit me.	15.00%	3
I've completed my GE requirements but don't want to take additional classes	25.00%	5
There is no degree in my major	0.00%	0
I didn't know I could do both (transfer & get an Associates)	10.00%	2
I'm afraid my financial aid will be affected	0.00%	0
I missed the deadline to apply	15.00%	3
Please specify any other reason for transfer only not indicated above	10.00%	2
Total Respondents: 20		

Q4 What is the highest level of education that your family members have achieved?



Elementary school or less (grades 1-6) Middle school (grades 7-8) Some high school/secondary school but did not graduate completed high school/secondary school

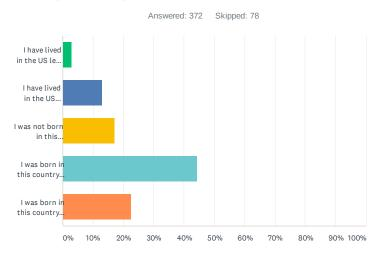
Two-year college degree Four-year college degree

Advanced degree (graduate or professional)

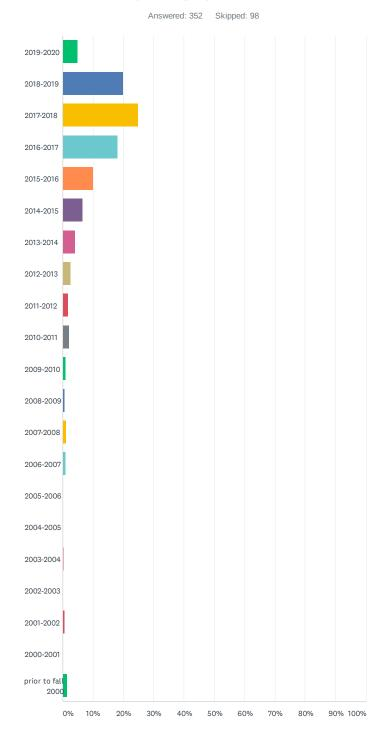
```
Highest Education Level
```

	ELEMENTARY SCHOOL OR LESS (GRADES 1-6)	MIDDLE SCHOOL (GRADES 7-8)	SOME HIGH SCHOOL/SECONDARY SCHOOL BUT DID NOT GRADUATE	COMPLETED HIGH SCHOOL/SECONDARY SCHOOL	SOME COLLEGE BUT NO DEGREE	TWO- YEAR COLLEGE DEGREE	FOUR- YEAR COLLEGE DEGREE	ADVANCED DEGREE (GRADUATE OR PROFESSIONAL)
Mother/Mother	10.30%	8.13%	15.18%	20.33%	10.30%	9.21%	11.92%	7.05%
figure	38	30	56	75	38	34	44	26
Father/Father	11.33%	8.56%	13.81%	18.23%	9.39%	5.80%	11.88%	5.80%
figure	41	31	50	66	34	21	43	21
Brother/Sister	2.68%	2.68%	7.74%	22.02%	19.35%	5.06%	20.83%	8.93%
	9	9	26	74	65	17	70	30

Q5 Choose the response that best describes the length of time you and your family have lived in the United States.



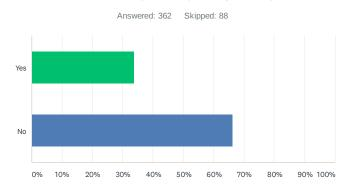
ANSWER CHOICES	RESPONSES	
I have lived in the US less than 5 years	2.96%	11
I have lived in the US between 5 and 10 years	12.90%	48
I was not born in this country, but I have lived here more than 10 years	17.20%	64
I was born in this country but, both of my parents were not	44.35%	165
I was born in this country and at least one of my parents was born here	22.58%	84
TOTAL		372



Q6 When did you begin your studies at LAVC?

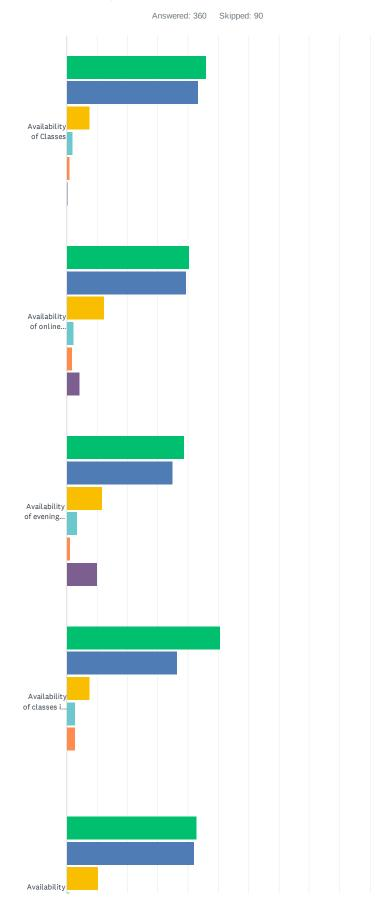
ANSWER CHOICES	RESPONSES	
2019-2020	4.83%	17
2018-2019	19.89%	70
2017-2018	25.00%	88
2016-2017	17.90%	63
2015-2016	9.94%	35
2014-2015	6.53%	23
2013-2014	3.98%	14
2012-2013	2.56%	9
2011-2012	1.70%	6
2010-2011	1.99%	7
2009-2010	0.85%	3
2008-2009	0.57%	2
2007-2008	1.14%	4
2006-2007	0.85%	3
2005-2006	0.00%	0
2004-2005	0.00%	0
2003-2004	0.28%	1
2002-2003	0.00%	0
2001-2002	0.57%	2
2000-2001	0.00%	0
prior to fall 2000	1.42%	5
TOTAL		352

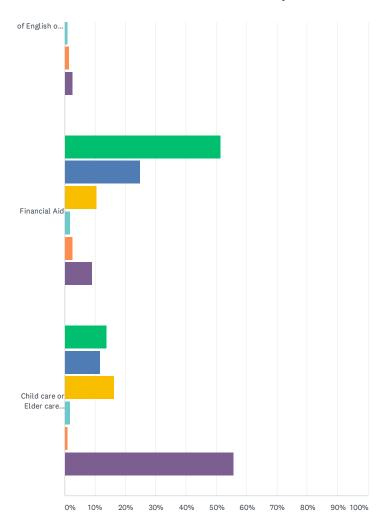
Q7 Did you have more a 5-year break in college since high school?(e.g. work, military, family obligations)



ANSWER CHOICES	RESPONSES	
Yes	33.70%	122
No	66.30%	240
TOTAL		362

Q8 How strongly do you agree/disagree that the following have contributed to your academic achievements?

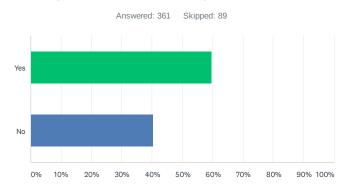




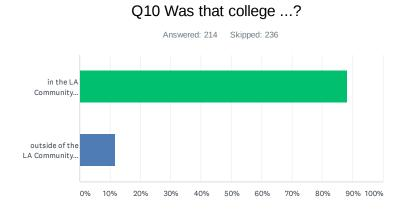
Strongly Agree Agree Neither disagree or agree Disagree Strongly Disagree Doesn't apply to me

	STRONGLY AGREE	AGREE	NEITHER DISAGREE OR AGREE	DISAGREE	STRONGLY DISAGREE	DOESN'T APPLY TO ME	TOTAL
Availability of Classes	46.09% 165	43.30% 155	7.54% 27	1.96% 7	0.84% 3	0.28% 1	358
Availability of online classes	40.39% 145	39.28% 141	12.26% 44	2.23% 8	1.67% 6	4.18% 15	359
Availability of evening classes	38.66% 138	35.01% 125	11.76% 42	3.36% 12	1.12% 4	10.08% 36	357
Availability of classes in my major	50.56% 181	36.31% 130	7.54% 27	2.79% 10	2.79% 10	0.00%	358
Availability of English or Math classes	42.90% 154	42.06% 151	10.31% 37	0.84% 3	1.39% 5	2.51% 9	359
Financial Aid	51.54% 184	24.93% 89	10.36% 37	1.68% 6	2.52% 9	8.96% 32	357
Child care or Elder care resources	13.89% 50	11.67% 42	16.39% 59	1.67% 6	0.83% 3	55.56% 200	360

Q9 Did you attend another community college to complete your graduation/transfer requirements?

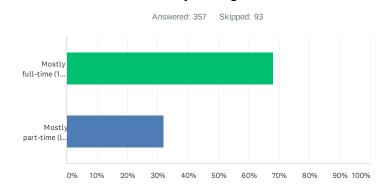


ANSWER CHOICES	RESPONSES	
Yes	59.56%	215
No	40.44%	146
TOTAL		361



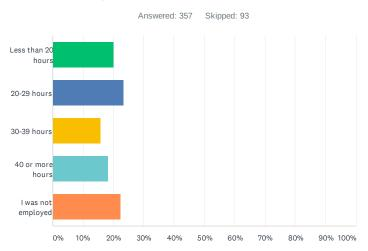
ANSWER CHOICES	RESPONS	ES
in the LA Community College District (e.g. ELAC, LACC, LAHC, LAMC, LASC, LATTC, Pierce, WLAC)	88.32%	189
outside of the LA Community College District	11.68%	25
TOTAL		214

Q11 Which of the following best describes your status while attending Valley College?

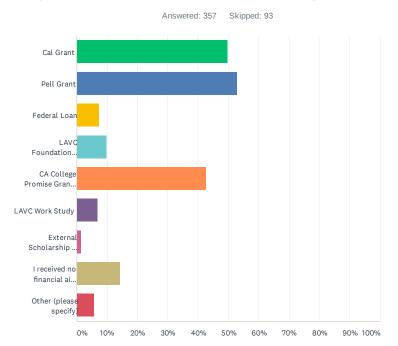


ANSWER CHOICES	RESPONSES	
Mostly full-time (12 or more units)	68.07%	243
Mostly part-time (less than 12 units)	31.93%	114
TOTAL		357

Q12 On average, how many hours per week were you employed during your attendance at LAVC?



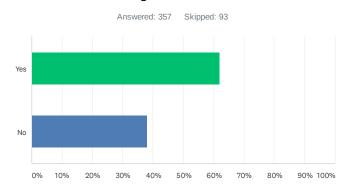
ANSWER CHOICES	RESPONSES	
Less than 20 hours	20.17%	72
20-29 hours	23.53%	84
30-39 hours	15.69%	56
40 or more hours	18.21%	65
I was not employed	22.41%	80
TOTAL		357



Q13 Did you receive financial aid while at LAVC? (Mark all that apply).

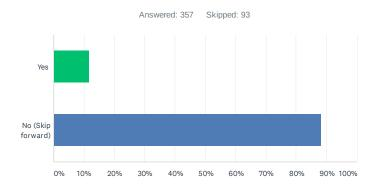
ANSWER CHOICES	RESPONSES	
Cal Grant	49.86%	178
Pell Grant	52.94%	189
Federal Loan	7.28%	26
LAVC Foundation Scholarship	9.80%	35
CA College Promise Grant (formerly BOG Fee Waiver)	42.58%	152
LAVC Work Study	7.00%	25
External Scholarship or Grant	1.40%	5
I received no financial aid while at LAVC	14.29%	51
Other (please specify)	5.60%	20
Total Respondents: 357		

Q14 Were you aware of LAVC's Transfer Articulation Agreements with various colleges and universities?



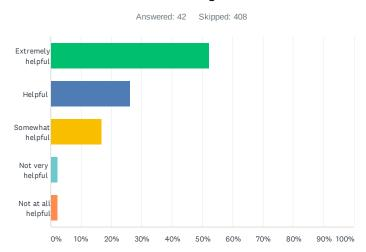
ANSWER CHOICES	RESPONSES	
Yes	61.90%	221
No	38.10%	136
TOTAL		357

Q15 Did you participate in the Transfer Alliance Program (TAP)?



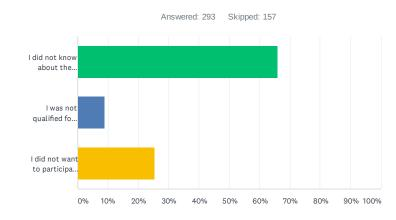
ANSWER CHOICES	RESPONSES	
Yes	11.76%	42
No (Skip forward)	88.24%	315
TOTAL		357

Q16 Please rate the TAP program in terms of helping you reach your educational goals.



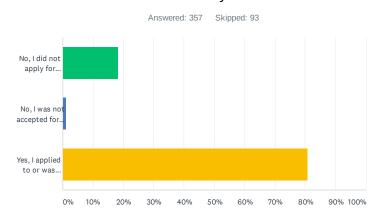
ANSWER CHOICES	RESPONSES	
Extremely helpful	52.38%	22
Helpful	26.19%	11
Somewhat helpful	16.67%	7
Not very helpful	2.38%	1
Not at all helpful	2.38%	1
TOTAL	2	42

Q17 Indicate why you did not participate in the TAP program. Select the best answer.



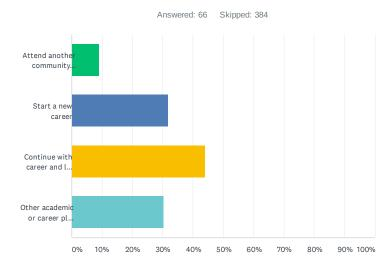
ANSWER CHOICES	RESPONSES	
I did not know about the program.	65.87%	193
I was not qualified for the program.	8.87%	26
I did not want to participate in the program.	25.26%	74
TOTAL		293

Q18 Are you planning to transfer? Please select the response that best describes you.

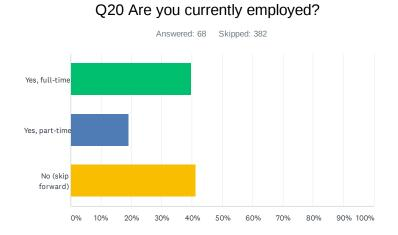


ANSWER CHOICES	RESPONSES	
No, I did not apply for transfer	18.21%	65
No, I was not accepted for transfer.	1.12%	4
Yes, I applied to or was accepted to an institution. (Skip forward)	80.67%	288
TOTAL		357

Q19 You indicated that you were not planning to transfer. Please indicate if you plan to do any of the following after leaving LAVC.

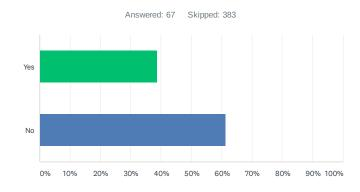


ANSWER CHOICES	RESPONSES	
Attend another community college	9.09%	6
Start a new career	31.82%	21
Continue with career and look for promotional opportunities	43.94%	29
Other academic or career plans (please specify)	30.30%	20
Total Respondents: 66		



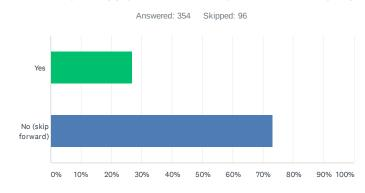
ANSWER CHOICES	RESPONSES	
Yes, full-time	39.71%	27
Yes, part-time	19.12%	13
No (skip forward)	41.18%	28
TOTAL		68

Q21 If yes, are you employed in a field related to your major?



ANSWER CHOICES	RESPONSES	
Yes	38.81%	26
No	61.19%	41
TOTAL		67

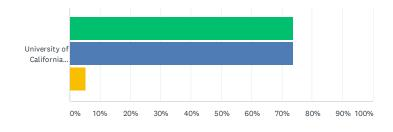
Q22 Did you apply to a University of California (UC)?



ANSWER CHOICES	RESPONSES	
Yes	26.84%	95
No (skip forward)	73.16%	259
TOTAL		354

Answered: 97 Skipped: 353 University of California.. University of California... University of California.. University of California L... University of California.. University of California.. University of California S... University of California S... University of California..

Q23 Indicate which of the following UC institutions to which you have applied, been accepted, or will attend. (Mark all that apply for each option.)

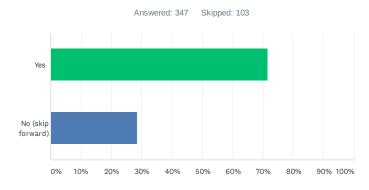


Accepted to 🧧 Will attend next year

Applied to

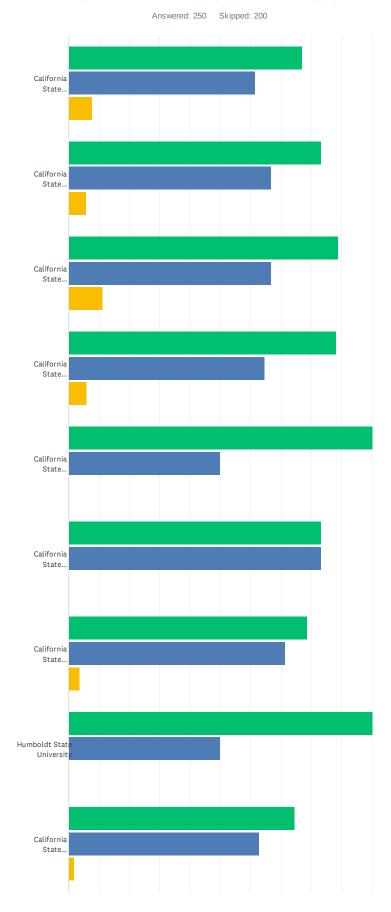
	APPLIED TO	ACCEPTED TO	WILL ATTEND NEXT YEAR	TOTAL RESPONDENTS
University of California Berkeley	77.27% 34	47.73% 21	11.36% 5	44
University of California Davis	66.67% 10	66.67% 10	0.00%	15
University of California Irvine	70.00% 28	65.00% 26	2.50% 1	40
University of California Los Angeles	79.57% 74	43.01% 40	29.03% 27	93
University of California Merced	66.67% 4	83.33% 5	0.00%	6
University of California Riverside	59.38% 19	71.88% 23	9.38% 3	32
University of California San Diego	84.85% 28	69.70% 23	9.09% 3	33
University of California San Francisco	0.00%	0.00%	0.00% 0	0
University of California Santa Barbara	75.00% 24	78.13% 25	9.38% 3	32
University of California Santa Cruz	73.68% 14	73.68% 14	5.26% 1	19

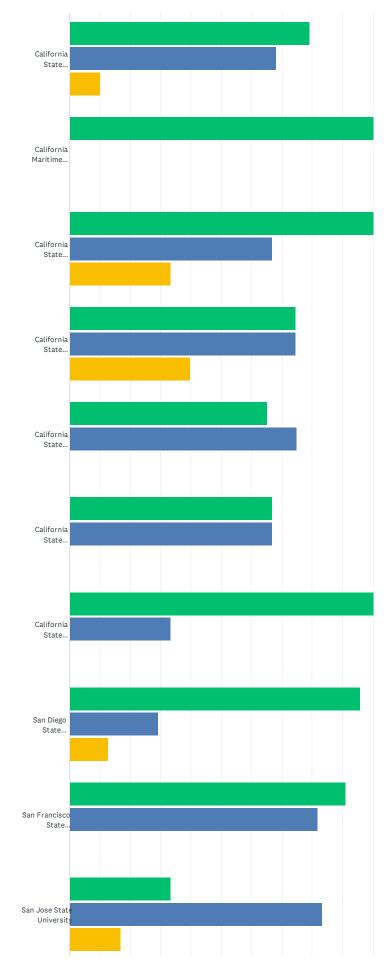
Q24 Did you apply to a California State University (CSU)?

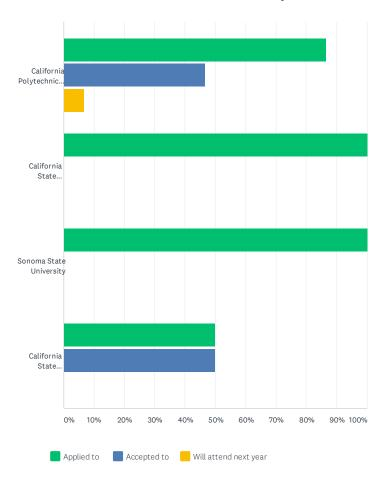


ANSWER CHOICES	RESPONSES	
Yes	71.47%	248
No (skip forward)	28.53%	99
TOTAL		347

Q25 Indicate which of the following CSU institutions to which you have applied, been accepted, or will attend. (Mark all that apply for each option.)

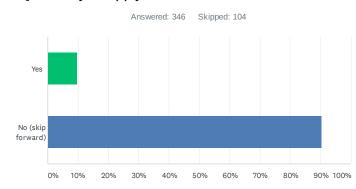






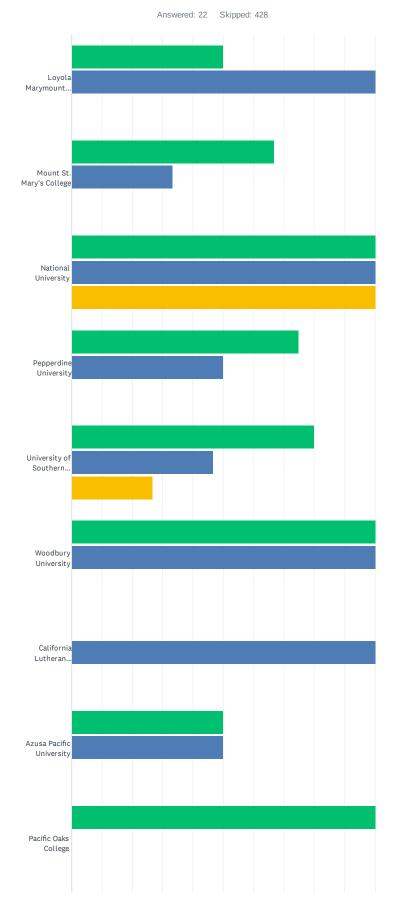
	APPLIED TO	ACCEPTED TO	WILL ATTEND NEXT YEAR	TOTAL RESPONDENTS
California State University Bakersfield (CSUB)	76.92% 10	61.54% 8	7.69% 1	13
California State University Channel Islands	83.33% 15	66.67% 12	5.56% 1	18
California State University Chico	88.89% 8	66.67% 6	11.11% 1	9
California State University Dominguez Hills	88.24% 15	64.71% 11	5.88% 1	17
California State University East Bay	100.00% 4	50.00% 2	0.00%	4
California State University Fresno	83.33% 5	83.33% 5	0.00% 0	6
California State University Fullerton	78.57% 22	71.43% 20	3.57% 1	28
Humboldt State University	100.00% 4	50.00% 2	0.00% 0	4
California State University Long Beach (CSULB)	74.58% 44	62.71% 37	1.69% 1	59
California State University Los Angeles (CSULA)	79.00% 79	68.00% 68	10.00% 10	100
California Maritime Academy	100.00% 1	0.00%	0.00%	1
California State University Monterey Bay	100.00% 3	66.67% 2	33.33% 1	3
California State University Northridge (CSUN)	74.55% 167	74.55% 167	39.73% 89	224
California State Polytechnic University, Pomona	65.00% 13	75.00% 15	0.00%	20
California State University Sacramento	66.67% 6	66.67% 6	0.00%	9
California State University San Bernardino	100.00%	33.33%	0.00%	6
San Diego State University	95.83% 23	29.17% 7	12.50% 3	24
San Francisco State University	90.91% 10	81.82% 9	0.00%	11
San Jose State University	33.33% 2	83.33% 5	16.67% 1	6
California Polytechnic State University, San Luis Obispo	86.67% 13	46.67%	6.67%	15
California State University San Marcos	100.00%	0.00%	0.00%	2
Sonoma State University	100.00%	0.00%	0.00%	1
California State University Stanislaus	50.00%	50.00%	0.00%	

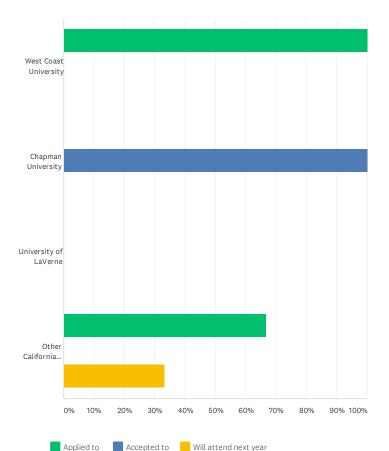
Q26 Did you apply to other California institutions?



ANSWER CHOICES	RESPONSES	
Yes	9.54%	33
No (skip forward)	90.46%	313
TOTAL		346

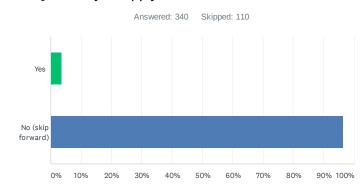
Q27 Indicate which of the following California institutions you have applied to, been accepted to, and your admission status (Mark all that apply.)





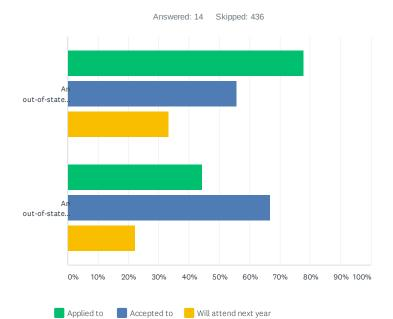
	APPLIED TO	ACCEPTED TO	WILL ATTEND NEXT YEAR	TOTAL RESPONDENTS
Loyola Marymount University	50.00% 2	100.00% 4	0.00% 0	
Mount St. Mary's College	66.67% 2	33.33% 1	0.00% 0	
National University	100.00% 1	100.00% 1	100.00% 1	
Pepperdine University	75.00% 3	50.00% 2	0.00% 0	
University of Southern California (USC)	80.00% 12	46.67% 7	26.67% 4	1
Woodbury University	100.00% 1	100.00% 1	0.00% 0	
California Lutheran University	0.00%	100.00% 1	0.00% 0	:
Azusa Pacific University	50.00% 1	50.00% 1	0.00%	:
Pacific Oaks College	100.00% 1	0.00% 0	0.00% 0	
West Coast University	100.00% 1	0.00% 0	0.00%	
Chapman University	0.00%	100.00% 1	0.00%	:
University of LaVerne	0.00%	0.00%	0.00%	(
Other California private or independent college (specify below)	66.67% 2	0.00%	33.33% 1	

Q28 Did you apply to out-of-state institutions?



ANSWER CHOICES	RESPONSES	
Yes	3.53%	12
No (skip forward)	96.47%	328
TOTAL		340

Q29 Indicate whether you have applied to, been accepted to, or will attend an out-of-state institution.



	APPLIED TO	ACCEPTED TO	WILL ATTEND NEXT YEAR	TOTAL RESPONDENTS	
An out-of-state public college or university	77.78% 7	55.56% 5	33.33% 3		9
An out-of-state private college or university	44.44% 4	66.67% 6	22.22% 2		9

Q30 Please specify the out-of-state college(s) or university(ies) you have applied to:

Answered: 10 Skipped: 440

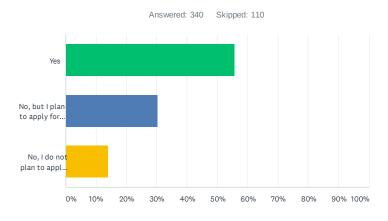
Q31 Please specify the out-of-state college(s) or university(ies) you have been admitted to:

Answered: 11 Skipped: 439

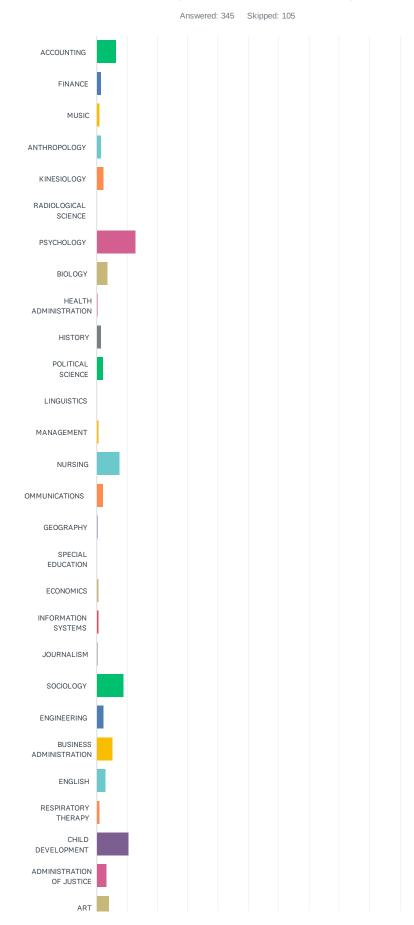
Q32 Please specify the out-of-state college or university you will attend. Please indicate none if you will not transfer to this type of institution.

Answered: 10 Skipped: 440

Q33 Have you applied for financial aid at the transfer institution?



ANSWER CHOICES	RESPONSES	
Yes	55.59%	189
No, but I plan to apply for financial aid	30.29%	103
No, I do not plan to apply for financial aid	14.12%	48
TOTAL		340



Q34 What is your intended transfer major?

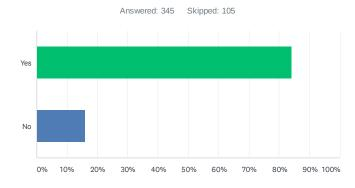


specify										
	0%	10%	20%	30%	40%	50%	60%	70%	80%	90% 100%

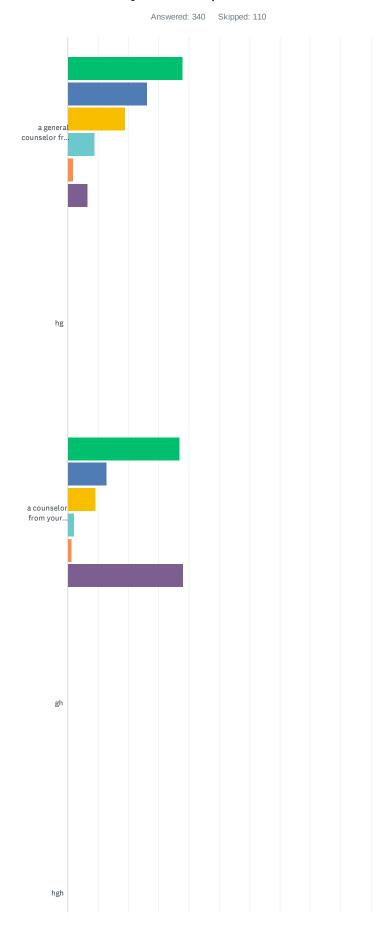
ANSWER CHOICES	RESPONSES	
ACCOUNTING	6.38%	22
FINANCE	1.45%	5
MUSIC	0.87%	3
ANTHROPOLOGY	1.45%	5
KINESIOLOGY	2.32%	8
RADIOLOGICAL SCIENCE	0.00%	0
PSYCHOLOGY	12.75%	44
BIOLOGY	3.48%	12
HEALTH ADMINISTRATION	0.29%	1
HISTORY	1.45%	5
POLITICAL SCIENCE	2.03%	7
LINGUISTICS	0.00%	0
MANAGEMENT	0.58%	2
NURSING	7.54%	26
COMMUNICATIONS	2.03%	7
GEOGRAPHY	0.29%	1
SPECIAL EDUCATION	0.00%	0
ECONOMICS	0.58%	2
INFORMATION SYSTEMS	0.58%	2
JOURNALISM	0.29%	1
SOCIOLOGY	8.70%	30
ENGINEERING	2.32%	8
BUSINESS ADMINISTRATION	5.22%	18
ENGLISH	2.90%	10
RESPIRATORY THERAPY	0.87%	3
CHILD DEVELOPMENT	10.43%	36
ADMINISTRATION OF JUSTICE	3.19%	11
ART	4.06%	14
CINEMA ARTS	2.61%	9
MARKETING	0.87%	3
CRIMINAL JUSTICE	2.32%	8
COMPUTER SCIENCE	2.61%	9
INTERNATIONAL BUSINESS	0.00%	0
ITALIAN	0.00%	0
JEWISH STUDIES	0.00%	0
JOURNALISM	0.00%	0
LAW	0.00%	0
MANAGEMENT	0.00%	0
MARKETING	0.00%	0
MATHEMATICS	0.00%	0
MEDIA ARTS	0.00%	0
MICROBIOLOGY	0.00%	0
MUSIC	0.00%	0
OCEANOGRAPHY	0.00%	0
PHILOSOPHY	0.00%	0
PHOTOGRAPHY	0.00%	0
PHYSICAL EDUCATION	0.00%	0

PHYSICS	0.00%	0
POLITICAL SCIENCE	0.00%	0
PSYCHOLOGY	0.00%	0
REAL ESTATE	0.00%	0
REGISTERED NURSE	0.00%	0
RESPIRATORY THERAPY	0.00%	0
SOCIOLOGY	0.00%	0
THEATER ARTS	0.00%	0
SPANISH	0.00%	0
UNDECIDED	0.00%	0
Other (please specify)	9.57%	33
TOTAL		345

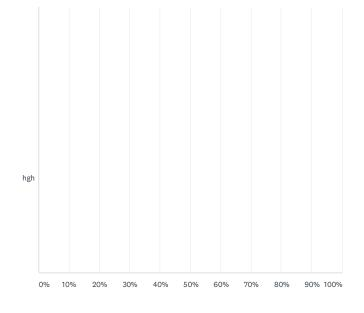
Q35 Is your intended major the same as your LAVC major?



ANSWER CHOICES	RESPONSES	
Yes	84.06%	290
No	15.94%	55
TOTAL		345

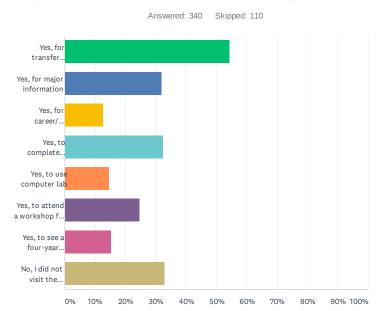


Q36 How helpful was ...



Extremely helpful Helpful Somewhat helpful Not very helpful Not at all helpful Didn't see one

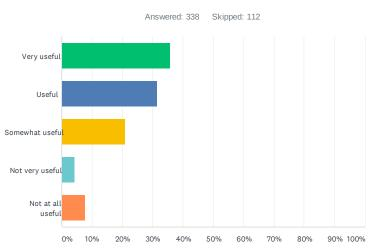
	EXTREMELY HELPFUL	HELPFUL	Somewhat Helpful	NOT VERY HELPFUL	NOT AT ALL HELPFUL	DIDN'T SEE ONE	TOTAL
a general counselor from the Counseling office been in providing you with information you are seeking?	37.94% 129	26.18% 89	18.82% 64	8.82% 30	1.76% 6	6.47% 22	340
hg	0.00%	0.00% 0	0.00% 0	0.00% 0	0.00% 0	0.00%	0
a counselor from your program (e.g.EOPS) been in providing you with information you are seeking?	36.87% 125	12.68% 43	9.14% 31	2.06% 7	1.18% 4	38.05% 129	339
gh	0.00%	0.00% 0	0.00%	0.00% 0	0.00% 0	0.00% 0	0
hgh	0.00%	0.00% 0	0.00% 0	0.00% 0	0.00% 0	0.00% 0	0
hgh	0.00%	0.00%	0.00%	0.00%	0.00%	0.00%	0



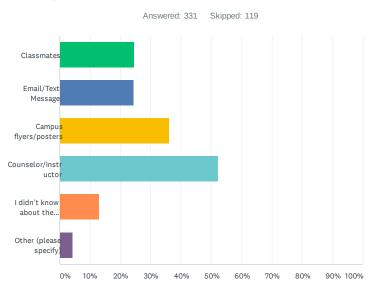
Q37 Did you visit the Career/Transfer Center? (Mark all that apply.)

ANSWER CHOICES	RESPONSES	
Yes, for transfer information	54.41%	185
Yes, for major information	32.06%	109
Yes, for career/ occupational information	12.65%	43
Yes, to complete transfer applications	32.35%	110
Yes, to use computer lab	14.71%	50
Yes, to attend a workshop for career or transfer information	24.71%	84
Yes, to see a four-year college representative	15.29%	52
No, I did not visit the Career/Transfer Center (skip forward)	32.94%	112
Total Respondents: 340		

Q38 Please rate the usefulness of the information provided by the Career/ Transfer Center.



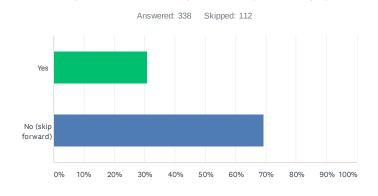
ANSWER CHOICES	RESPONSES	
Very useful	35.80%	121
Useful	31.36%	106
Somewhat useful	21.01%	71
Not very useful	4.14%	14
Not at all useful	7.69%	26
TOTAL		338



Q39 How did you learn about the Career/Transfer Center's resources?

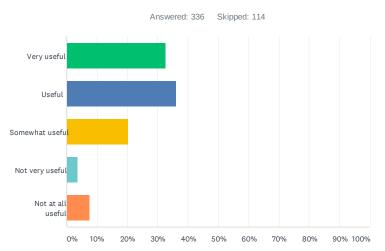
ANSWER CHOICES	RESPONSES	
Classmates	24.47%	81
Email/Text Message	24.17%	80
Campus flyers/posters	35.95%	119
Counselor/Instructor	52.27%	173
I didn't know about the Career/Transfer center.	12.99%	43
Other (please specify)	4.23%	14
Total Respondents: 331		

Q40 Did you attend any Career/Transfer Center sponsored events (e.g. college fairs, workshops, UC day, bus trips)?



ANSWER CHOICES	RESPONSES	
Yes	30.77%	104
No (skip forward)	69.23%	234
TOTAL		338

Q41 Please rate the usefulness of the information provided at the Career/ Transfer Center events.

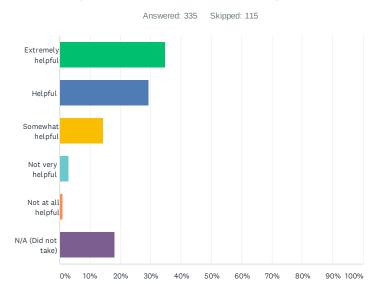


ANSWER CHOICES	RESPONSES	
Very useful	32.74%	110
Useful	36.01%	121
Somewhat useful	20.24%	68
Not very useful	3.57%	12
Not at all useful	7.44%	25
TOTAL		336

Q42 Comments or suggestions for the Career Transfer Services:

Answered: 73 Skipped: 377

Q43 Please rate the Counseling course(s) in terms of helping you reach your career/transfer or other goals.



ANSWER CHOICES	RESPONSES	
Extremely helpful	34.63%	116
Helpful	29.25%	98
Somewhat helpful	14.33%	48
Not very helpful	2.99%	10
Not at all helpful	0.90%	3
N/A (Did not take)	17.91%	60
TOTAL		335

Q44 How helpful were these services in accomplishing your academic goal(s).



📕 Extremely helpful 📕 Helpful 🧧 Somewhat helpful 📕 Not very helpful

	EXTREMELY HELPFUL	HELPFUL	SOMEWHAT HELPFUL	NOT VERY HELPFUL	NOT AT ALL HELPFUL	NOT APPLICABLE/ DID NOT USE SERVICE	TOTAL
EOPS Tutoring Center	20.63% 65	8.57% 27	4.76% 15	2.54% 8	0.95% 3	62.54% 197	315
Learning Center (General Tutoring)	27.85% 88	19.30% 61	6.96% 22	1.58% 5	0.63% 2	43.67% 138	316
Life Science (Biology) Tutoring Lab	13.64% 42	5.19% 16	2.27% 7	1.30% 4	0.32% 1	77.27% 238	308
Math Tutoring Lab	24.92% 78	14.06% 44	5.11% 16	2.24% 7	1.28% 4	52.40% 164	313
Nursing Tutoring	6.86% 21	1.96% 6	0.98%	0.65% 2	0.00% 0	89.54% 274	306
TRiO Tutoring Center	6.60% 20	1.65% 5	1.65% 5	0.33% 1	0.00% 0	89.77% 272	303
Writing Center	25.40% 79	17.68% 55	5.47% 17	1.29% 4	0.00% 0	50.16% 156	311
Computer Commons/ Library Computers	38.59% 120	15.76% 49	5.79% 18	0.32% 1	0.32% 1	39.23% 122	311
Other Tutoring Center	16.05% 48	6.35% 19	3.34% 10	0.33% 1	0.00% 0	73.91% 221	299

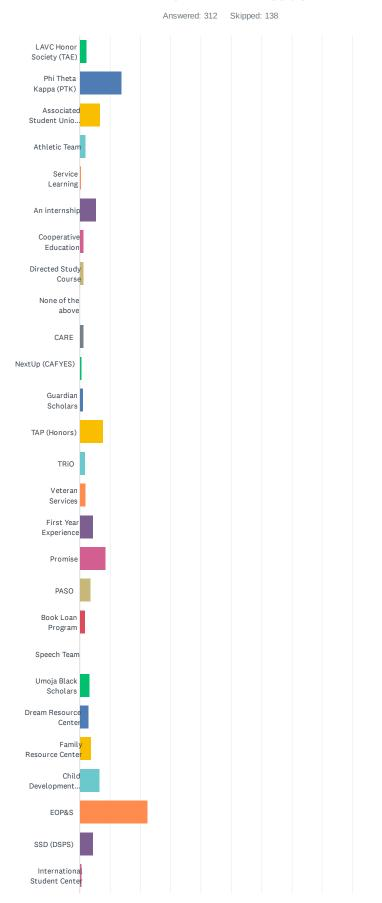
Not at all helpful Not Applicable/ Did not use service

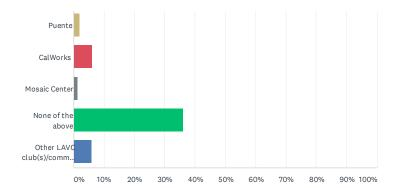
56 / 70

Q45 How has your participation in any of the activities above helped you succeed at LAVC?

Answered: 82 Skipped: 368

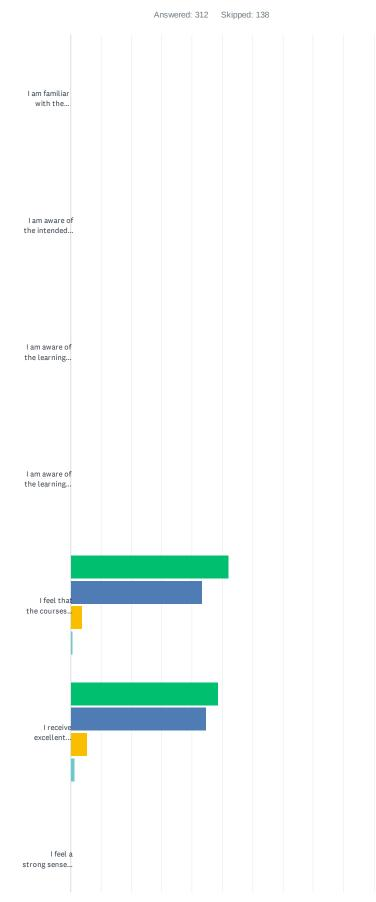
Q46 Have you been a member or participated in the following while at LAVC? (Mark all that apply.)

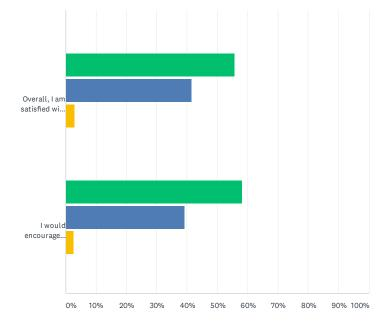




ANSWER CHOICES	RESPONSES	
LAVC Honor Society (TAE)	2.24%	7
Phi Theta Kappa (PTK)	13.78%	43
Associated Student Union (ASU)	6.73%	21
Athletic Team	1.92%	6
Service Learning	0.32%	1
An internship	5.45%	17
Cooperative Education	1.28%	4
Directed Study Course	1.28%	4
None of the above	0.00%	0
CARE	1.28%	4
NextUp (CAFYES)	0.64%	2
Guardian Scholars	0.96%	3
TAP (Honors)	7.69%	24
TRIO	1.60%	5
Veteran Services	1.92%	6
First Year Experience	4.49%	14
Promise	8.65%	27
PASO	3.53%	11
Book Loan Program	1.60%	5
Speech Team	0.00%	0
Umoja Black Scholars	3.21%	10
Dream Resource Center	2.88%	9
Family Resource Center	3.85%	12
Child Development Center	6.41%	20
EOP&S	22.44%	70
SSD (DSPS)	4.49%	14
International Student Center	0.64%	2
Puente	1.92%	6
CalWorks	6.09%	19
Mosaic Center	1.28%	4
None of the above	35.90%	112
Other LAVC club(s)/committee(s) etc. (please specify):	5.77%	18
Total Respondents: 312		

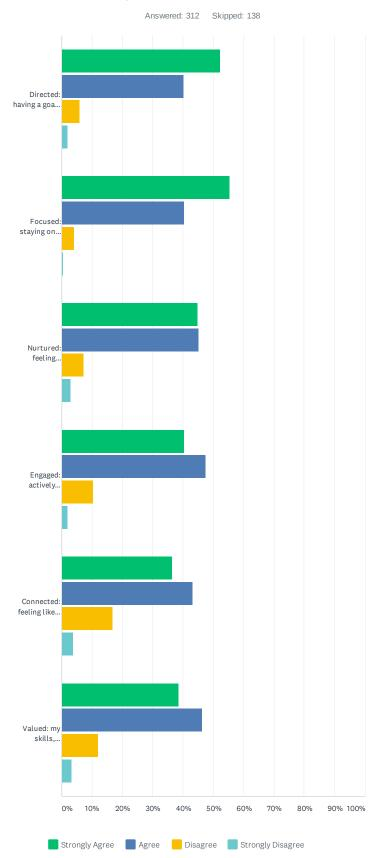
Q47 Based on your overall experience at LAVC, to what extent do you agree with each statement? (Mark one response for each item.)





Disagree Strongly Disagree Strongly Agree 📕 Agree STRONGLY AGREE DISAGREE STRONGLY TOTAL AGREE DISAGREE I am familiar with the mission statement of this college 0.00% 0.00% 0.00% 0.00% 0 0 0 0 0 I am aware of the intended learning outcomes of this college 0.00% 0.00% 0.00% 0.00% 0 0 0 0 0 I am aware of the learning outcomes for my program 0.00% 0.00% 0.00% 0.00% 0 0 0 0 0 I am aware of the learning outcomes for my courses 0.00% 0.00% 0.00% 0.00% 0 0 0 0 0 43.41% I feel that the courses required in my program prepare me for 52.09% 3.86% 0.64% 2 162 135 311 further coursework, employment, or transfer 12 I receive excellent instruction in most of my courses 48.54% 44.66% 5.50% 1.29% 150 138 17 4 309 I feel a strong sense of belonging to this college 0.00% 0.00% 0.00% 0.00% 0 0 0 0 0 Overall, I am satisfied with my experience at this college 55.66% 41.42% 2.91% 0.00% 172 0 309 128 9 58.25% 39.16% 0.00% I would encourage others to attend this college 2.59% 121 0 309 180 8

Q48 Based on your overall experiences at LAVC, please respond to the following statements:At LAVC, I felt...



	STRONGLY AGREE	AGREE	DISAGREE	STRONGLY DISAGREE	TOTAL
Directed: having a goal and know how to achieve it	52.24% 163	40.06% 125	5.77% 18	1.92% 6	312
Focused: staying on track and focused on my goal — keeping my eyes on the prize	55.48% 172	40.32% 125	3.87% 12	0.32% 1	310
Nurtured: feeling somebody wants and helps me to succeed	44.84% 139	45.16% 140	7.10% 22	2.90% 9	310
Engaged: actively participating in class and extracurricular activities	40.32% 125	47.42% 147	10.32% 32	1.94% 6	310
Connected: feeling like part of the college community	36.33% 113	43.09% 134	16.72% 52	3.86% 12	311
Valued: my skills, talents, abilities and experiences are recognized; I had opportunities to contribute on campus and felt my contributions were appreciated	38.51% 119	46.28% 143	11.97% 37	3.24% 10	309

Q49 What was your best experience at LA Valley College?

Answered: 148 Skipped: 302

Q50 What advice would you give other students to make it easier for them?

Answered: 147 Skipped: 303

Q51 How did LA Valley College change your life?

Answered: 144 Skipped: 306

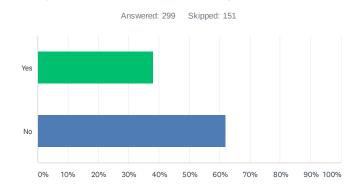
Q52 What would you change or improve at LA Valley College?

Answered: 139 Skipped: 311

Q53 Other comments:

Answered: 52 Skipped: 398

Q54 Are you interested in networking with LAVC alumni?



ANSWER CHOICES	RESPONSES	
Yes	38.13%	114
No	61.87%	185
TOTAL		299

Q55 You indicated that you would like to network with LAVC alumni. Please provide your information so the LAVC Foundation can contact you.

Answered: 114 Skipped: 336

ANSWER CHOICES	RESPONSES	
Name:	100.00%	114
Company:	0.00%	0
Address:	92.98%	106
Address 2:	25.44%	29
City/Town:	93.86%	107
State:	95.61%	109
ZIP/Postal Code:	93.86%	107
Country:	0.00%	0
Email Address:	100.00%	114
Phone Number:	78.95%	90